
BRIDGE RAIL Guide 2005



Bridge Rail Guide 2005 Contents Section I W-BEAM BRIDGE RAILS Section 2 THRIE-BEAM BRIDGE RAILS Section 3 **METAL TUBE BRIDGE RAILS** Section 4 VERTICAL CONCRETE PARAPET Section 5 F-SHAPE CONCRETE BARRIER Section 6 TIMBER BRIDGE RAILS INDEX

Contents

Bridge Rail Guide 2003

TEST LEVEL INDEX

Test Level	Impact Speed	Vehicle Type
TL-1	50 kph/30 mph	820kg Car; 2000kg Pickup
TL-2	70 kph/45 mph	820kg Car; 2000kg Pickup
TL-3	100 kph/62 mph	820kg Car; 2000kg Pickup
TL-4	100 kph/62 mph 80 kph/50 mph	820kg Car; 2000kg Pickup 8,000kg Single Unit Truck
TL-5	100 kph/62 mph 80 kph/50 mph	820kg Car; 2000kg Pickup 36,000kg Tractor Trailer
TL-6	100 kph/62 mph 80 kph/50 mph	820kg Car; 2000kg Pickup 36,000kg Tanker Truck

Comments or changes may be forwarded to Martha.Nevai@fhwa.dot.gov.

This project was funded by: FHWA California Division; FHWA HQ Structures; FHWA Federal Lands Division; Caltrans.

Information contained within this guide should be verified with the contact agency for accuracy prior to use.

Updated bridge rail guide can be found at: http://www.fhwa.dot.gov/bridge/bridgerail/

W-BEAM BRIDGE RAIL



W-BEAM BRIDGE RAIL

Name	Location	Test Level
Texas T101	Federal Lands	TL-2
Side Mount W Beam	Michigan	TL-3
Box Beam Rail	Ohio	TL-2
Type T6 - Tubular W-Beam	Texas	TL-2
W-Beam Retrofit	West Virginia	TL-2

W-Beam Bridge Rail

Texas T101 Transition Rail

Height: 32"

Cost per linear foot: \$90

Test level: TL-2

Utilized in: Federal Lands

Contact:

Mark Clabaugh, P.E. Federal Lands Bridge Office 21400 Ridgetop Circle Sterling, VA 20166 (703) 404-6235



W-Beam Bridge Rail

Texas T101

Plans Not Yet Available.

W-Beam Bridge Rail

Side Mount W Beam

Height: 28"

Cost per linear foot: \$65

Test level: TL-3

Utilized in: Michigan

Contact:

Steve Beck Michigan Dept of Transportation State Transportation Building 425 W. Ottawa Street P.O. Box 30050 Lansing, MI 48909 (517) 373-0097



W-Beam Bridge Rail

Side Mount W Beam

Plans Not Yet Available.

W-Beam Bridge Rail

Box Beam Rail (W-Beam Backed with Steel Beam)

Height: 27"

Cost per linear foot: \$41

Test level: TL-2

Utilized in: Ohio

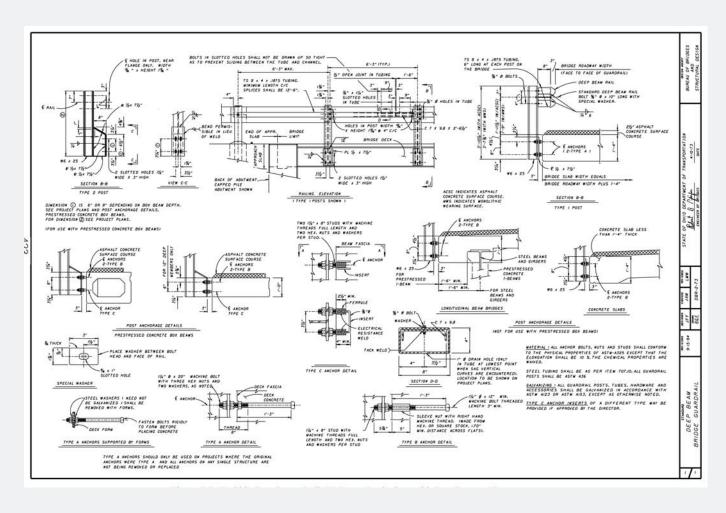
Contact: Matt Shamis

Federal Highway Administration- Ohio Division 200 North High Street Room 328 Columbus, OH 43215 (614) 280-6847



W-Beam Bridge Rail

Box Beam Rail (W-Beam Backed with Steel Beam)



W-Beam Bridge Rail

Type T6 - Tubular W-Beam

Height: 27"


Cost per linear foot: \$38

Test level: TL-2

Utilized in: Texas

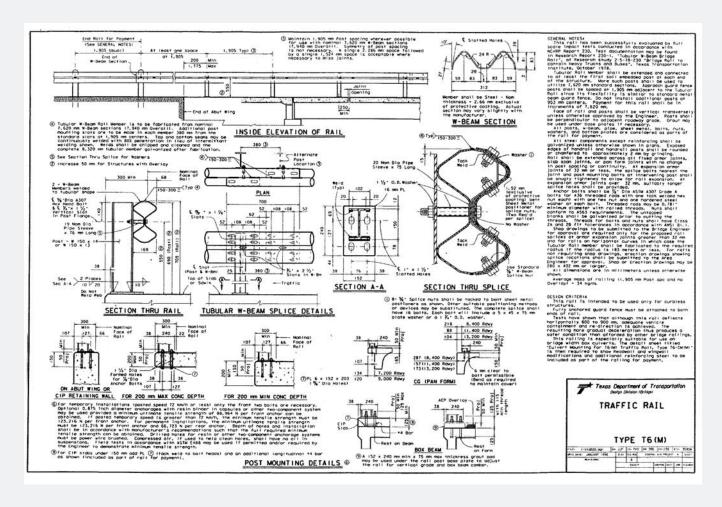
Contact:

Mark Bloschock Texas DOT Bridge Division RA118 125 E. 11th Street Austin, TX 78701-2483 (512) 416-2178



W-Beam Bridge Rail

Type T6 - Tubular W-Beam



W-Beam Bridge Rail

W-Beam Retrofit

Height: 28.5"

Cost per linear foot: \$___

> Test level: TL-2

Utilized in: West Virginia

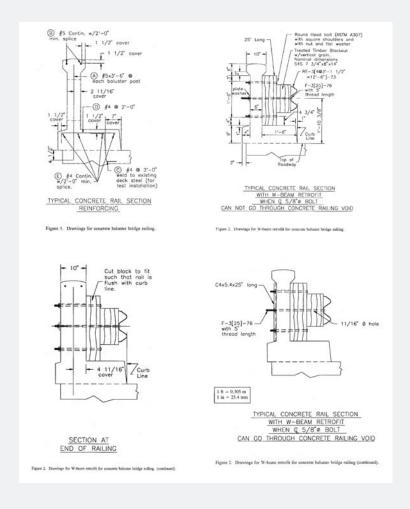
Contact: Jim Shook West Virginia Dept of Transportation

1900 Kanawha Blvd E Charleston, WV 25305 (304) 558-9747



W-Beam Bridge Rail

W-Beam Retrofit



THRIE-BEAM BRIDGE RAIL



THRIE-BEAM BRIDGE RAIL

Name	Location	Test Level
Delaware Thrie-Beam Retrofit Railing	Delaware	TL-4
Michigan Bridge Railing, Thrie-Beam Retrofit (R4 Type)	Michigan	TL-4
Missouri Thrie-Beam Rail and Channel, Top-Mounted	Missouri	TL-3
Nebraska Tubular Thrie-Beam Bridge Rail	Nebraska	TL-3
Oregon Thrie-Beam Side Mount	Oregon	TL-2
Washington State 10 Gauge Thrie-Beam Retrofit	Washington	TL-2

Thrie-Beam Bridge Rail

Delaware Thrie-Beam Retrofit Railing

Height: 32"

Cost per linear foot: \$__

Test level: TL-4

Utilized in: Delaware

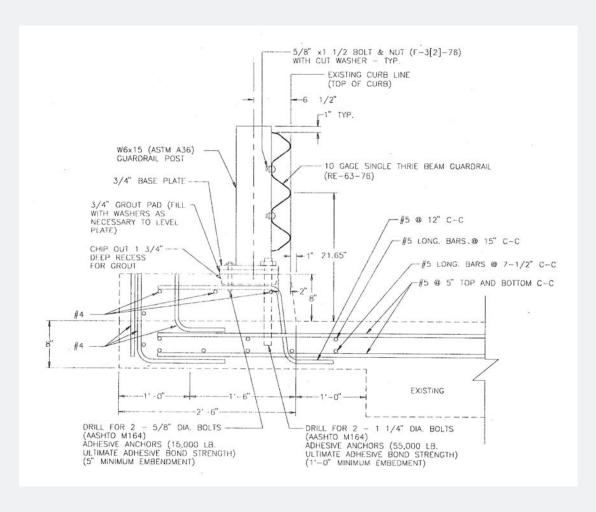
Contact:

Jiten Soneji Delaware Departmentt of Transportation 800 Bay Road P.O. Box 778 Dover, DE 19903 (302) 760-2299



Thrie-Beam Bridge Rail

Delaware Curb Mounted Thrie-Beam Retrofit Railing



Thrie-Beam Bridge Rail

Michigan Bridge Railing, Thrie-Beam Retrofit (R4 Type)

Height: 34"

Cost per linear foot: \$25

Test level: TL-4

Utilized in: Michigan

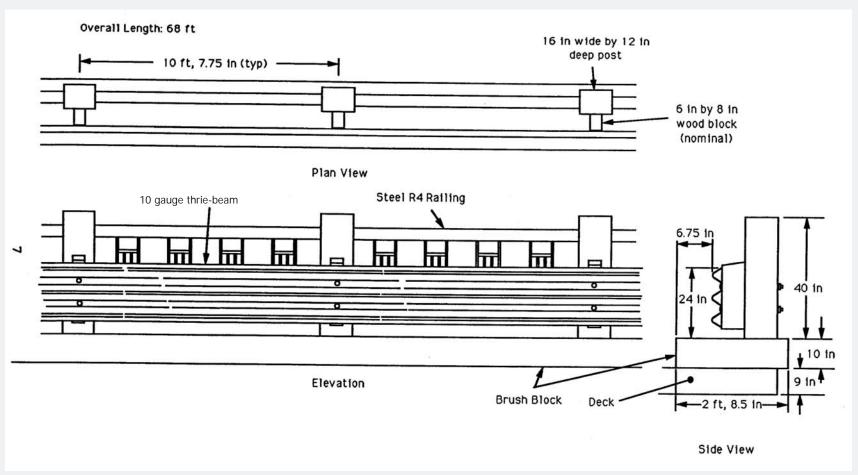
(517) 373-0097

Steve Beck
Michigan Dept
of Transportation
State Transportation Building
425 W. Ottawa Street
P.O. Box 30050
Lansing, MI 48909



Thrie-Beam Bridge Rail

Michigan Bridge Railing, Thrie-Beam Retrofit (R4 Type)



Thrie-Beam Bridge Rail

Missouri Thrie-Beam Rail and Channel, Top Mounted

Height: 30.5"

Cost per linear foot:

\$100-125

Test level:

TL-3

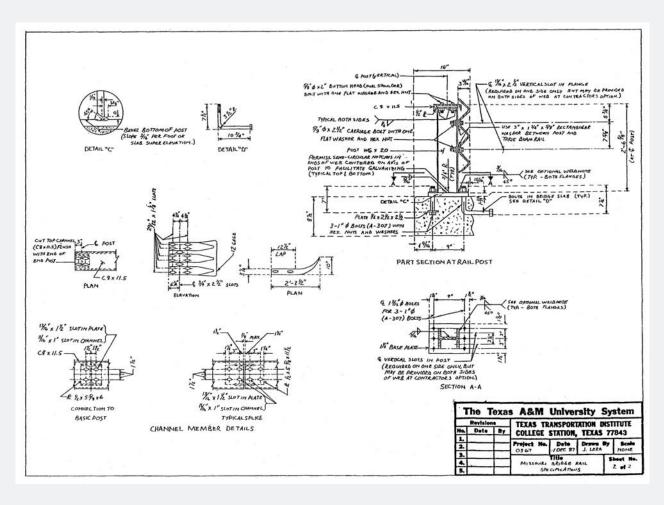
Utilized in: Missouri

Contact:

Peter Clogston, P.E. Federal Highway Admin, Missouri Division Office 209 Adams Street Jefferson City, MO 65101 (573) 638-2613 Photo Not Yet Available

Thrie-Beam Bridge Rail

Missouri Thrie-Beam Rail and Channel, Top Mounted



Thrie-Beam Bridge Rail

Nebraska Tubular Thrie-Beam Bridge Rail

Height: 32"

Cost per linear foot:

\$___

Test level:

TL-3

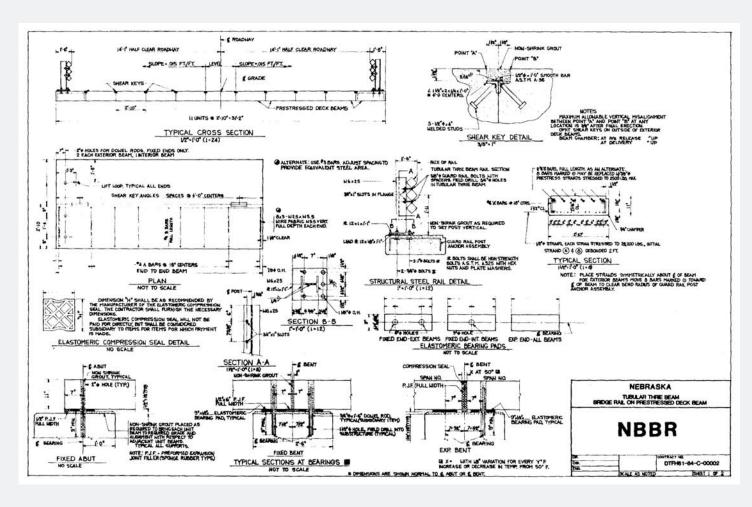
Utilized in: Nebraska

Contact:

Federal Highway Administration 100 Centennial Mall-North Room 220 Lincoln, NE 68508 (402) 437-5977 Photo Not Yet Available

Thrie-Beam Bridge Rail

Nebraska Tubular Thrie-Beam Bridge Rail



Thrie-Beam Bridge Rail

Oregon Thrie-Beam Side Mount

Height: 29"

Cost per linear foot: \$63.60

Test level: TL-2

Utilized in: Oregon

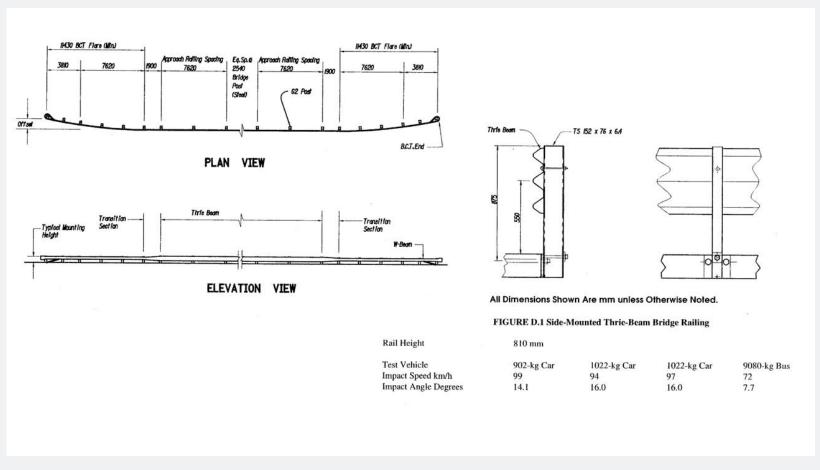
Contact:

Antony P. Stratis, P.E. Tech Center Bridge Manager Region 1 123 NW Flanders Street Portland, OR 97209 (503) 731-8490



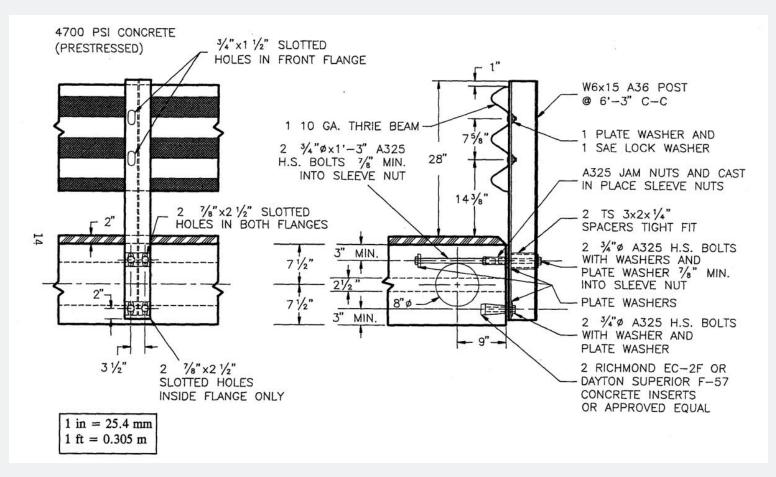
Thrie-Beam Bridge Rail

Oregon Thrie-Beam Side Mount



Thrie-Beam Bridge Rail

Oregon Thrie-Beam Side Mount



Thrie-Beam Bridge Rail

Washington 10 Gauge Thrie-Beam Retrofit (curb mounted)

Height: 30"

Cost per linear foot: \$40

Test level: TL-2

Utilized in: Washington State

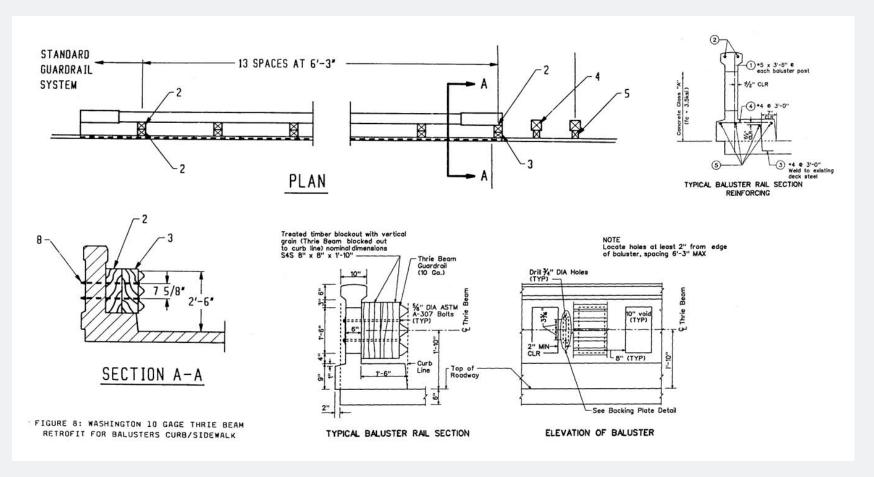
Contact:

Scott Sargent WSDOT Bridge and Structures Office P.O. Box 47340 Olympia, WA 98504-7340 (360) 705-7753



Thrie-Beam Bridge Rail

Washington 10 Gauge Thrie-Beam Retrofit





Subsection	Name	Location	Test Level
Aluminum Tube Bridge Rails	Foothills Parkway Aluminum Bridge	Federal Lands	TL-2
	Standard 1-Bar Metal Rail	North Carolina	TL-2
Steel Tube Bridge Rails Attached to Bottom of Deck	Texas Energy-Absorbing Bridge Rail	Texas	TL-3
Steel Tube Bridge Rails Attached to Side of Deck	California Type 18	California	TL-3
	California Side Mount Type 115 Rail	California	TL-2
	California Type 116 Rail	California	TL-2
	California Type 117 Rail	California	TL-2
	Illinois 2399- Type Side Mount	Illinois	TL-4
	2-Tube Oregon Side Mount	Oregon	TL-4 page 1 of 5

Subsection	Name	Location	Test Level
Steel Tube Bridge Rails Attached to Top of Deck	Texas Type 421 Aesthetic Rail	Texas	TL-2
	Washington, DC Historic Bridge Rail Retrofit (Curb Mount)	Washington, DC	TL-2
Steel Tube Bridge Rails Attached to Parapet	Alaska Rail - Curb Mounted	Alaska	TL-4
	California Type 9 (AASHTO BR2)	California	TL-2
	California ST-10 Rail	California	TL-4
	Bridge Railing, Aesthetic Parapet Type BR 27D	Michigan	TL-4
	Minnesota Combination Bridge Rail Design #3	Minnesota	TL-4
	Type C202	Texas	TL-5
			page 2 of 5

Subsection	Name	Location	Test Level
Curb Mounted Steel Tube Bridge	George Washington Parkway Steel Bridge Rail	Federal Lands	TL-2
Rails	Illinois 2399 - Curb Mount	Illinois	TL-4
	Michigan Multi Tube Bridge Railing	Michigan	TL-4
	Bridge Railing, 2 Tube	Michigan	TL-4
	NETC 2-Rail Curb-Mounted Railing	New England	TL-4
	Two-Rail Barrier	New York	TL-4
	Three-Rail Barrier Top Deck Flush Mount	New York	TL-4
	Four-Rail Barrier	New York	TL-4
	Five-Rail Barrier	New York	TL-4
			page 3 of 4

Subsection	Name	Location	Test Level
Steel Tube Bridge	Oregon 2-Tube Curb Mount	Oregon	TL-2
Rails Attached to Curb	Oregon 3-Tube Curb Mount	Oregon	TL-4
	Wyoming 2-Tube Steel Railing	Wyoming	TL-4
	Wyoming 2-Tube, Curb-Mounted	Wyoming	TL-3
			page 4 of 4

Aluminum Tube Bridge Rail

Foothills Parkway Aluminum Bridge Rail

Height: 33"

Cost per linear foot: \$75

Test level: TL-2

Utilized in: Federal Lands

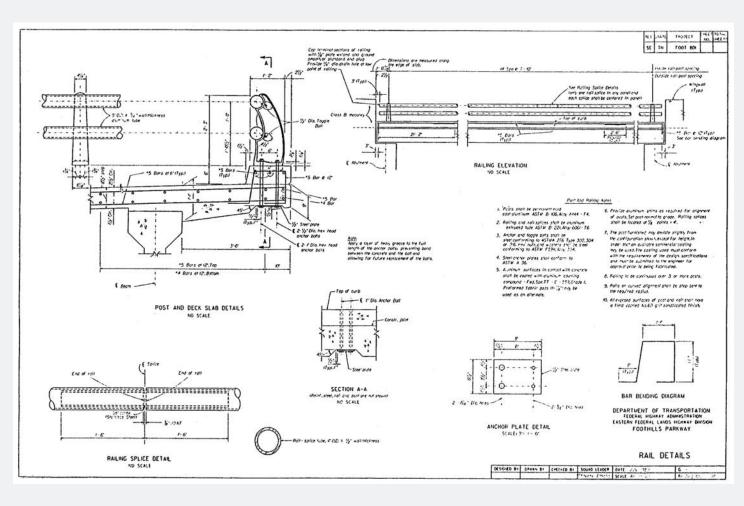
Contact:

Mark Clabaugh, P.E. Federal Lands Bridge Office 21400 Ridgetop Circle Sterling, VA 20166 (703) 404-6235



Aluminum Tube Bridge Rail

Foothills Parkway Aluminum Bridge Rail



Aluminum Tube Bridge Rail

Standard 1-Bar Metal Rail

Height: 32"

Cost per linear foot: \$110

Test level: TL-2

Utilized in: North Carolina

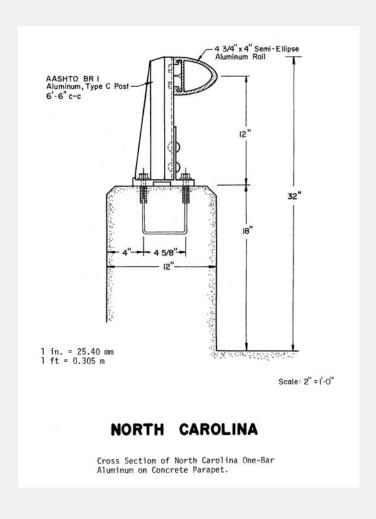
Contact:

John Emerson, P.E. North Carolina Dept of Transportation 1500 Mail Service Center Raleigh, NC 27699 (919) 733-4362



Aluminum Tube Bridge Rail

Standard 1-Bar Metal Rail



Steel Tube Bridge Rail Attached to Bottom of Deck

Texas Energy Absorbing Bridge Rail

Height: 27"

Cost per linear foot:

\$___

Test level:

TL-3

Utilized in:

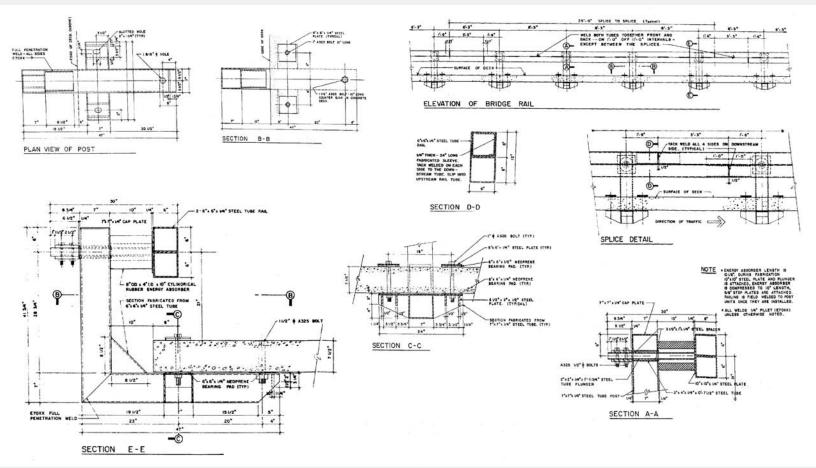
Texas

Contact:

Mark Bloschock Texas DOT Bridge Division RA118 125 E. 11th Street Austin, TX 78701-2483 (512) 416-2178 Photo Not Yet Available

Steel Tube Bridge Rail Attached to Bottom of Deck

Texas Energy Absorbing Bridge Rail



Steel Tube Bridge Rail Attached to Side of Deck

California Type 18

Height: 36"

Cost per linear foot: \$

Test level: TL-2

Utilized in: California

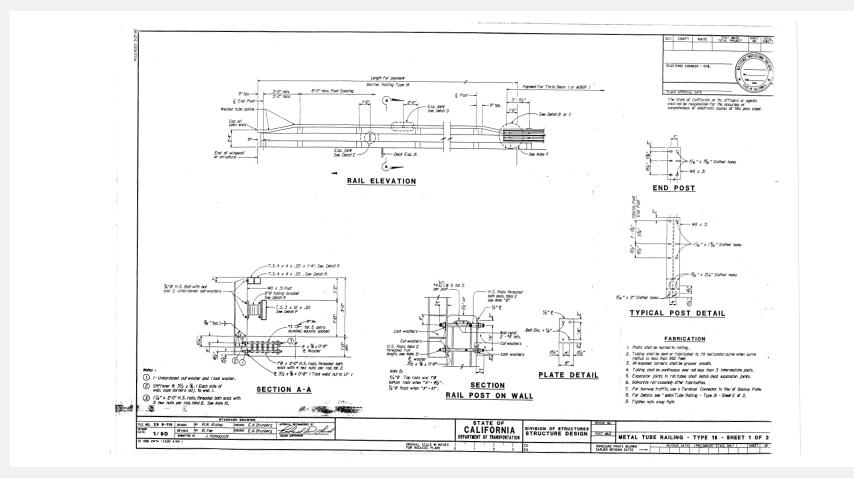
Contact:

Nahed Abdin California Dept of Transportation 1801 30th Street, FM1-2/9I Sacramento, CA 95816 (916) 227-8805



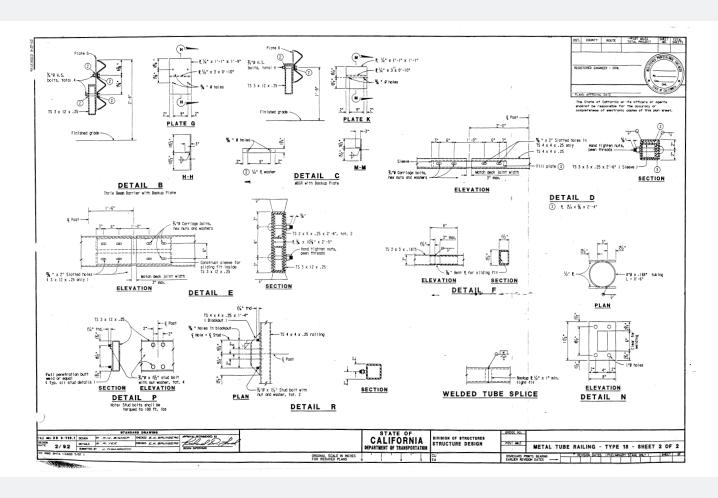
Steel Tube Bridge Rail Attached to Side of Deck

California Type 18



Steel Tube Bridge Rail Attached to Side of Deck

California Type 18



Steel Tube Bridge Rail Attached to Side of Deck

California Side Mount Type 115 Rail

Height: 30"

Cost per linear foot:

\$___

Test level:

TL-2

Utilized in: California

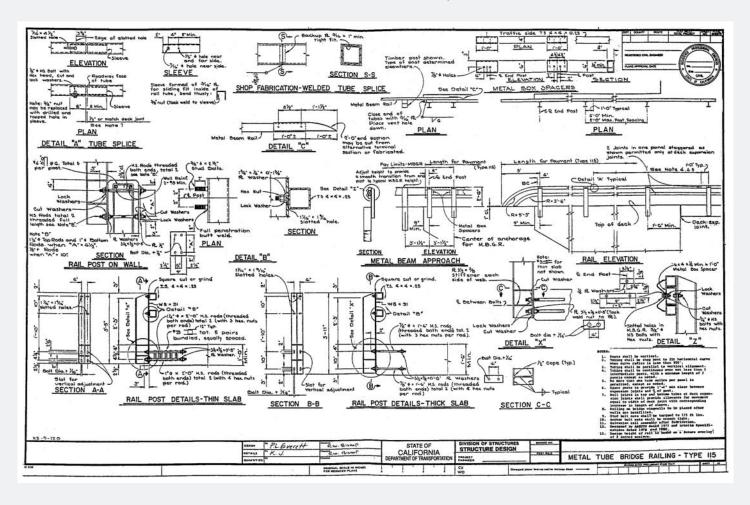
Contact:

Nahed Abdin California Dept of Transportation 1801 30th Street, FM1-2/9I Sacramento, CA 95816 (916) 227-8805



Steel Tube Bridge Rail Attached to Side of Deck

California Side Mount Type 115 Rail



Steel Tube Bridge Rail Attached to Side of Deck

California Type 116 Rail

Height: 42"

Cost per linear foot:

\$___

Test level: TL-2

Utilized in: California

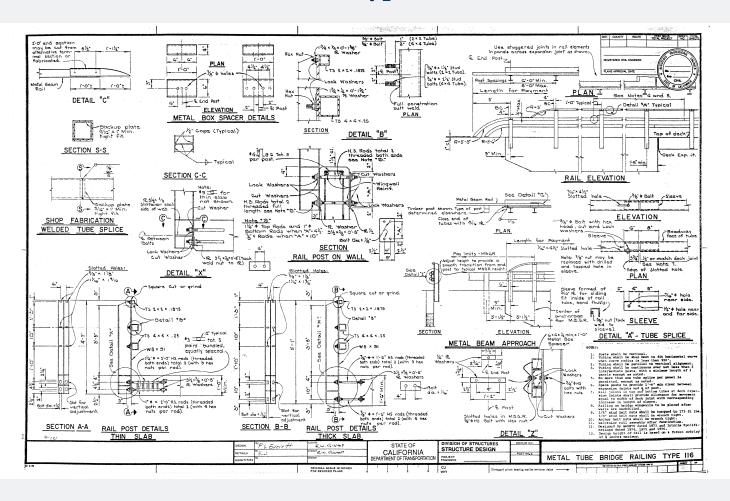
Contact:

Nahed Abdin California Dept of Transportation 1801 30th Street, FM1-2/9I Sacramento, CA 95816 (916) 227-8805



Steel Tube Bridge Rail Attached to Side of Deck

California Type 116 Rail



Steel Tube Bridge Rail attached to Side of Deck

California Type 117 Rail

Height: 54"

Cost per linear foot: \$__

Test level: TL-2

Utilized in: California

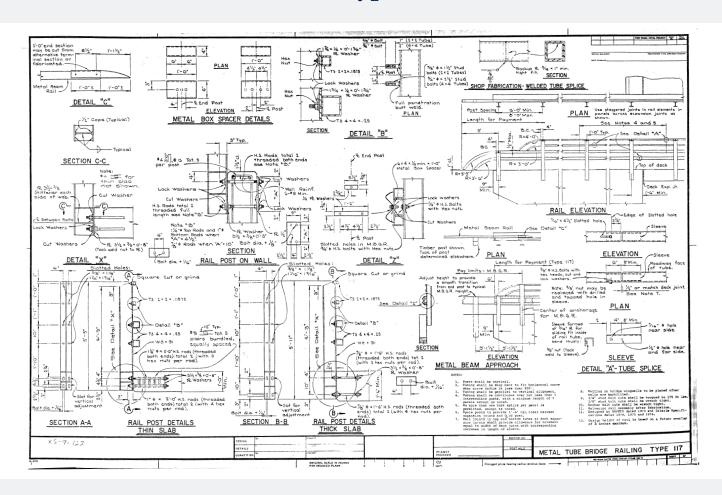
Contact:

Nahed Abdin California Dept of Transportation 1801 30th Street, FM1-2/9I Sacramento, CA 95816 (916) 227-8805



Steel Tube Bridge Rail Attached to Side of Deck

California Type 117 Rail



Steel Tube Bridge Rail Attached to Side of Deck

Illinois 2399 - Type Side Mount

Height: 32"

Cost per linear foot:

\$75

Test level:

TL-4

Utilized in: Illinois

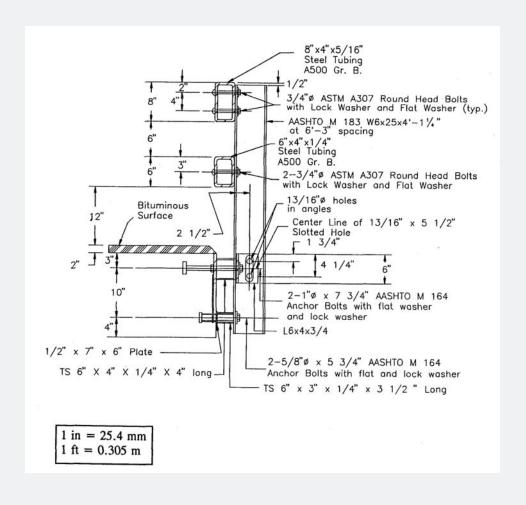
Contact:

Thomas J. Domagalski Illinois Dept of Transportation 2300 South Dirksen Parkway Room 240 Springfield, IL 62764 (217) 782-2125



Steel Tube Bridge Rail Attached to Side of Deck

Illinois 2399 - Type Side Mount



Steel Tube Bridge Rail, Attached to Side of Deck

Oregon 2-Tube Side Mount

Height: 32"

Cost per linear foot: \$77

Test level: TL-4

Utilized in: Oregon

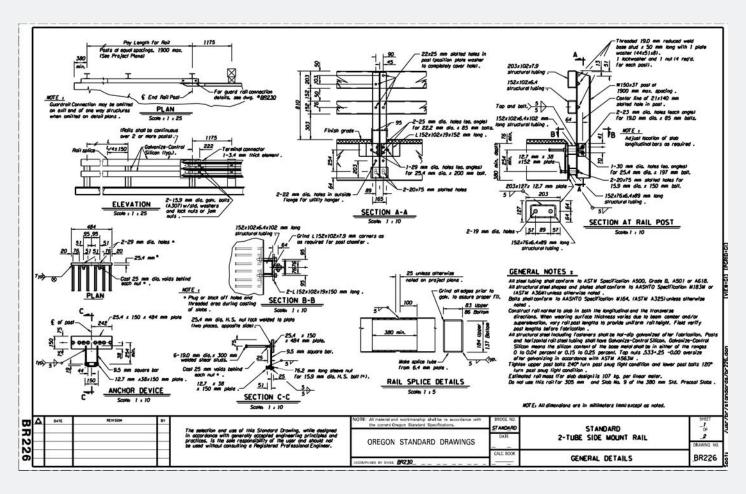
Contact:

Antony P. Stratis, P.E. Tech Center Bridge Manager Region 1 123 NW Flanders Street Portland, OR 97209 (503) 731-8490



Steel Tube Bridge Rail, Attached to Side of Deck

Oregon 2-Tube Side Mount



Steel Tube Bridge Rail Attached to Top of Deck

Texas Type 421 Aesthetic Rail

Height: 32"

Cost per linear foot:

\$___

Test level: TL-2

Utilized in: Texas

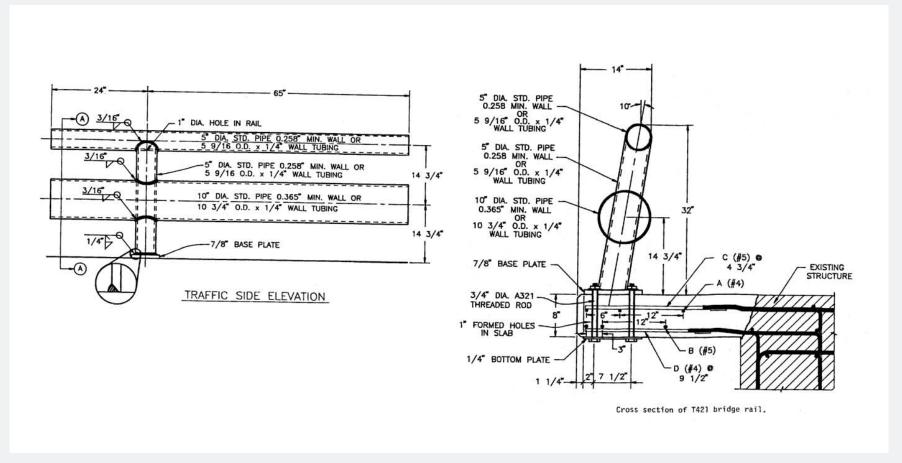
Contact:

Mark Bloschock Texas DOT Bridge Division RA118 125 E. 11th Street Austin, TX 78701-2483 (512) 416-2178



Steel Tube Bridge Rail Attached to Top of Deck

Texas Type 421 Aesthetic Rail



Steel Tube Bridge Rail Attached to Top of Deck

Washington, DC Historic Bridge Rail Retrofit (Curb Mount)

Height: 27"

Cost per linear foot:

\$___

Test level: TL-2

Utilized in: Washington, DC

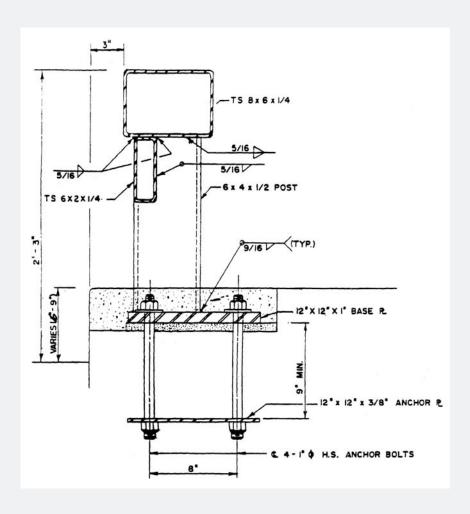
Contact:

Robert McNeely District Dept of Transportation 1403 W Street, NW Washington, DC 20009 (202) 438-7770



Steel Tube Bridge Rail Attached to Top of Deck

Washington, DC Historic Bridge Rail Retrofit (Curb Mount)



Steel Tube Bridge Rail Attached to Parapet

Alaska Rail - Curb Mounted

Height: 32"

Cost per linear foot: \$90

Test level: TL-4

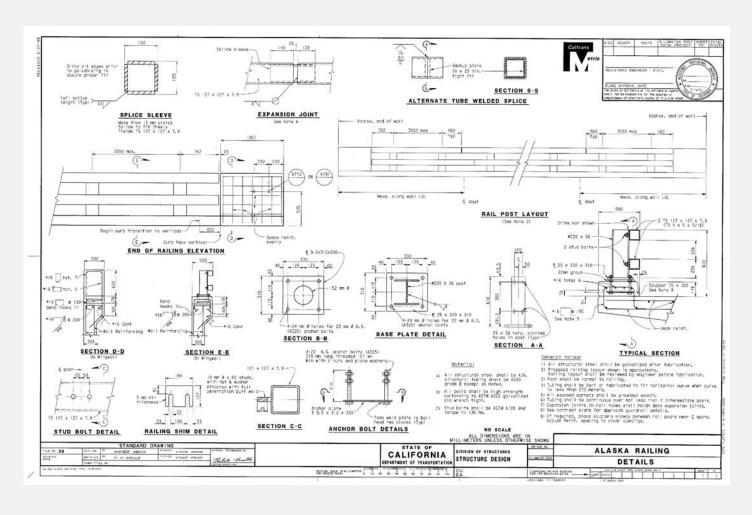
Utilized in: Alaska

Contact:
Richard Pratt
Alaska Dept of Transportation
3132 Channel Drive
Juneau, AK 99801
(907) 465-2975



Steel Tube Bridge Rail Attached to Parapet

Alaska Rail - Curb Mount



Steel Tube Bridge Rail Attached to Parapet

California Type 9 (AASHTO BR2)

Height: 27"

Cost per linear foot:

Test level: TL-2

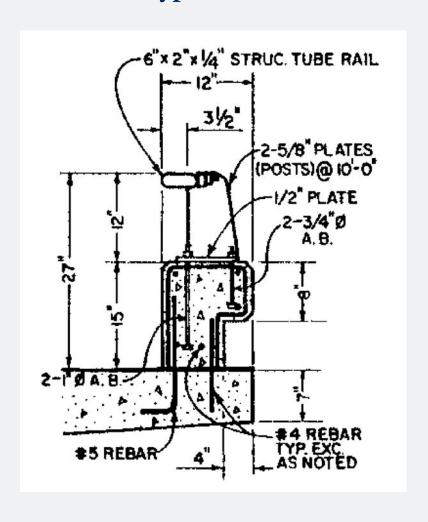
Utilized in: California

Contact:
Nahed Abdin
California Dept
of Transportation
1801 30th Street, FM1-2/9I
Sacramento, CA 95816
(916) 227-8805



Steel Tube Bridge Rail Attached to Parapet

California Type 9 (AASHTO BR2)



Steel Tube Bridge Rail Attached to Parapet

California ST-10 Rail

Height: 33"

Cost per linear foot: \$120

Test level: TL-4

Utilized in: California

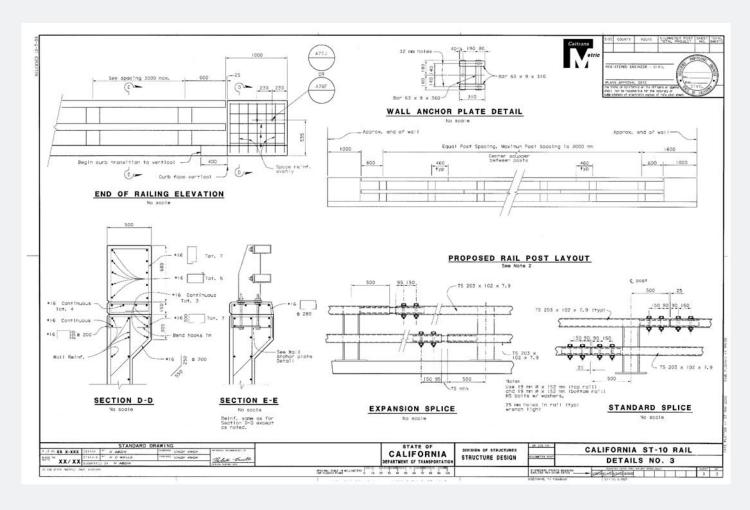
Contact:

Nahed Abdin California Dept of Transportation 1801 30th Street, FM1-2/9I Sacramento, CA 95816 (916) 227-8805



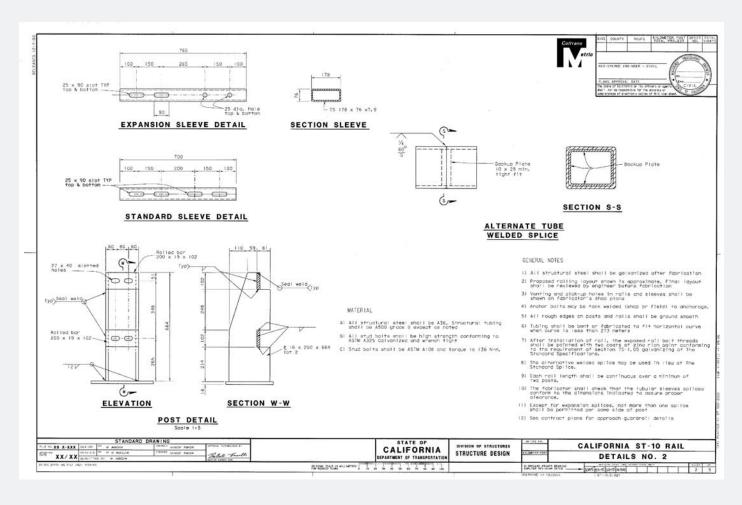
Steel Tube Bridge Rail Attached to Parapet

California ST-10 Rail



Steel Tube Bridge Rail Attached to Parapet

California ST-10 Rail



Steel Tube Bridge Rail Attached to Parapet

Bridge Railing, Aesthetic Parapet Type BR 27D

Height: 42"

Cost per linear foot: \$120

Test level: TL-4

Utilized in: Michigan

Contact:

Steve Beck Michigan Dept of Transportation State Transportation Building 425 W. Ottawa Street P.O. Box 30050 Lansing, MI 48909 (517) 373-0097



Steel Tube Bridge Rail Attached to Parapet

Bridge Railing, Aesthetic Parapet Type BR 27D

Plans Not Yet Available.

Steel Tube Bridge Rail Attached to Parapet

Minnesota Combination Bridge Rail, Design #3

Height: 36"

Cost per linear foot: \$75

Test level: TL-4

Utilized in: Minnesota

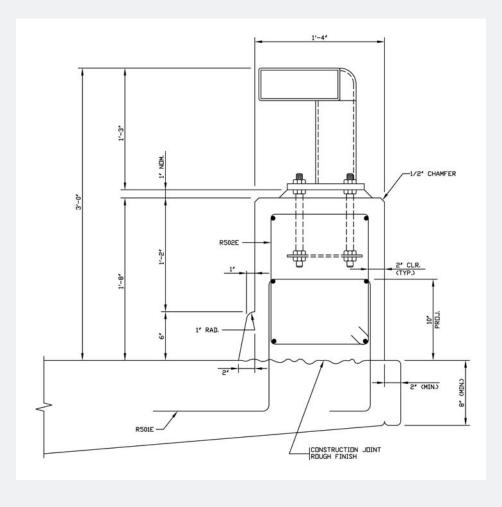
Contact:

Raymond Cekalla Minnesota DOT Bridge Office 3485 Hadley Avenue North Mail Stop 610 Oakdale, MN 55128-3307 (651) 747-2172



Steel Tube Bridge Rail Attached to Parapet

Minnesota Combination Bridge Rail, Design #3



Steel Tube Bridge Rail Attached to Parapet

Type C202

Height: 54"

Cost per linear foot:

\$___

Test level:

TL-5

Utilized in:

Texas

Contact:

Mark Bloschock Texas DOT Bridge Division RA118

125 E. 11th Street

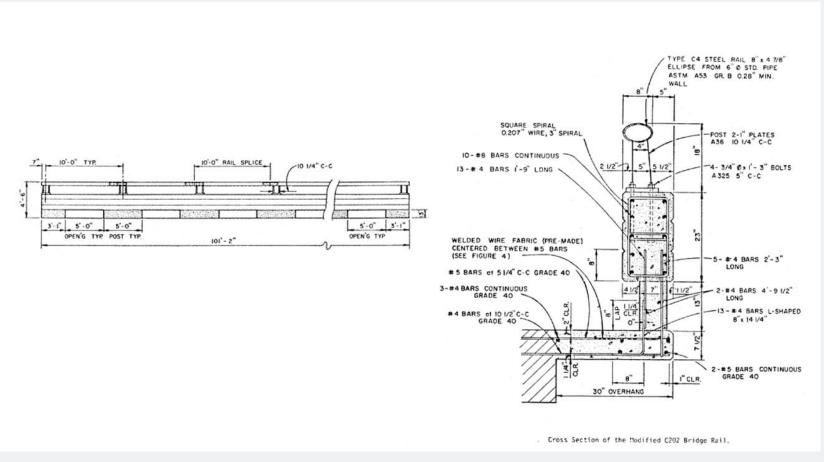
Austin, TX 78701-2483

(512) 416-2178

Photo Not Yet Available

Steel Tube Bridge Rail Attached to Parapet

Type C202



Curb Mounted Steel Tube Bridge Rail

George Washington Parkway Steel Bridge Rail

Height: 42"

Cost per linear foot: \$200

Test level: TL-3

Utilized in: George Washington Parkway, Virginia

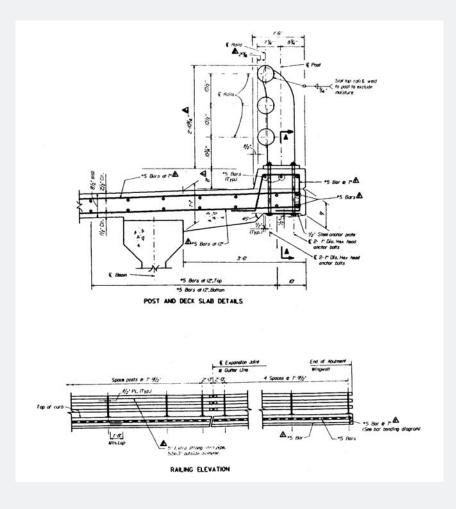
Contact:

Mark Clabaugh, P.E. Federal Lands Bridge Office 21400 Ridgetop Circle Sterling, VA 20166 (703) 404-6235



Curb Mounted Steel Tube Bridge Rail

George Washington Parkway Steel Bridge Rail



Curb Mounted Steel Tube Bridge Rail

Illinois 2399 - Curb Mount

Height: 32"

Cost per linear foot: \$75

Test level: TL-4

Utilized in: Illinois

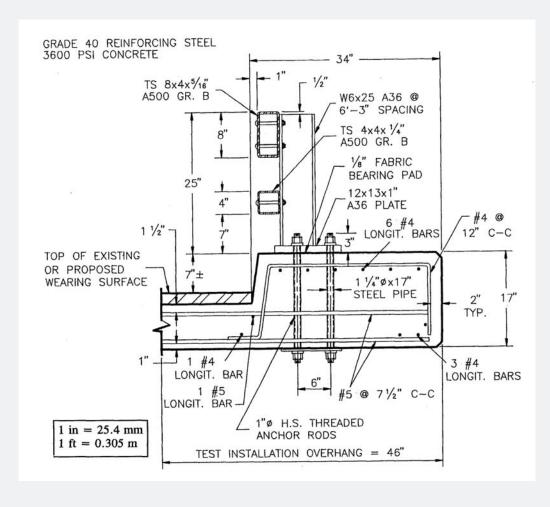
Contact:

Thomas J. Domagalski Illinois Dept of Transportation 2300 South Dirksen Parkway Room 240 Springfield, IL 62764 (217) 782-2125



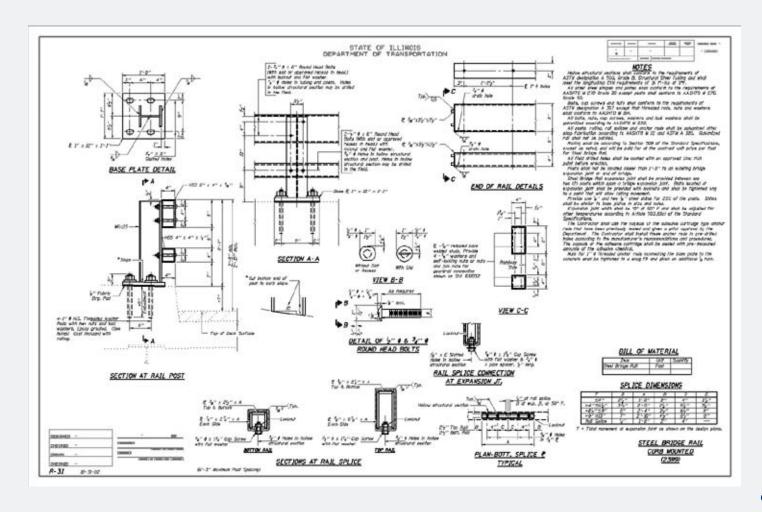
Curb Mounted Steel Tube Bridge Rail

Illinois 2399 - Curb Mount



Curb Mounted Steel Tube Bridge Rail

Illinois 2399 - Curb Mount



Steel Tube Bridge Rail Attached to Curb

Michigan Multi Tube Bridge Railing

Height: 42"

Cost per linear foot: \$150

Test level: TL-4

Utilized in: Michigan

Contact:

Steve Beck Michigan Dept of Transportation State Transportation Building 425 W. Ottawa Street P.O. Box 30050 Lansing, MI 48909 (517) 373-2090



Curb Mounted Steel Tube Bridge Rail

Michigan Multi Tube Bridge Railing

Plans Not Yet Available.

Curb Mounted Steel Tube Bridge Rail

Bridge Railing, 2 Tube

Height: 32.5"

Cost per linear foot: \$100

Test level: TL-4

Utilized in: Michigan

Contact:

Steve Beck Michigan Dept of Transportation State Transportation Building 425 W. Ottawa Street P.O. Box 30050 Lansing, MI 48909 (517) 373-0097



Curb Mounted Steel Tube Bridge Rail

Bridge Railing, 2 Tube

Plans Not Yet Available.

Curb Mounted Steel Tube Bridge Rail

NETC 2-Rail Curb-Mounted Railing

Height: 34"

Cost per linear foot:

\$___

Test level:

TL-4

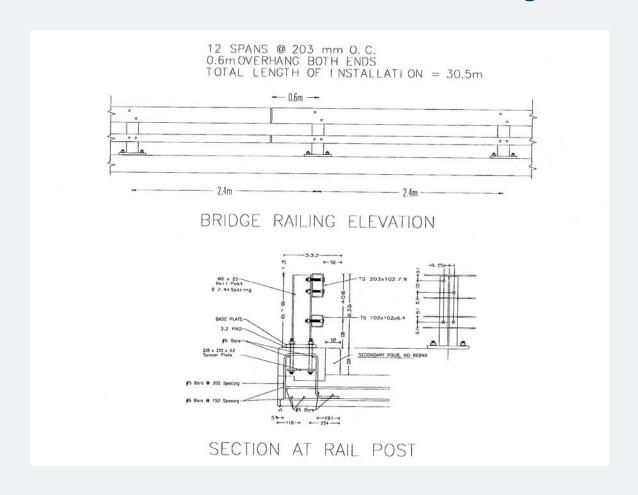
Utilized in: Nebraska

Contact:

Gerald M. McCarthy Connecticut Transportation Institute University of Connecticut 179 Middle Turnpike, Unit 5202 Storrs, CT 06269 (860) 486-5400 Photo Not Yet Available

Curb Mounted Steel Tube Bridge Rail

NETC 2-Rail Curb-Mounted Railing



Curb Mounted Steel Tube Bridge Rail

Two-Rail Barrier

Height: 32"

Cost per linear foot: \$243

Test level: TL-4

Utilized in: New York

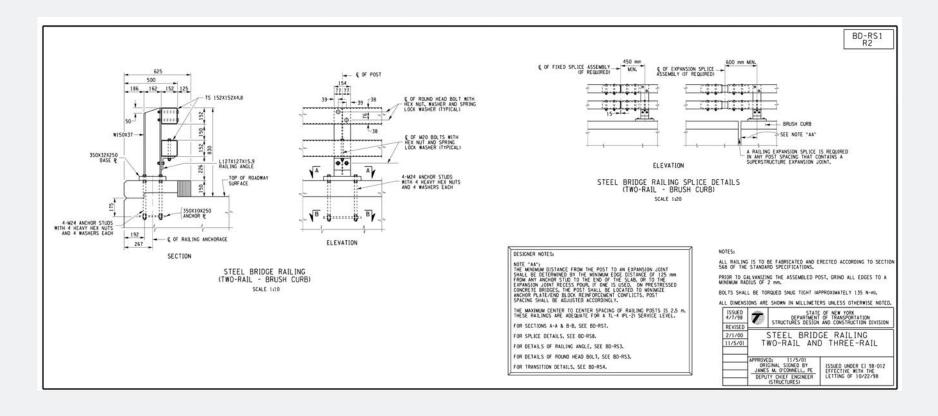
Contact:

Harry White New York State Dept of Transportation 1220 Washington Avenue Albany, NY 12232 (518) 485-1148



Curb Mounted Steel Tube Bridge Rail

Two-Rail Barrier



Curb Mounted Steel Tube Bridge Rail

Three-Rail Barrier Top Deck Flush Mount

Height: 32"

Cost per linear foot:

\$515

Test level:

TL-4

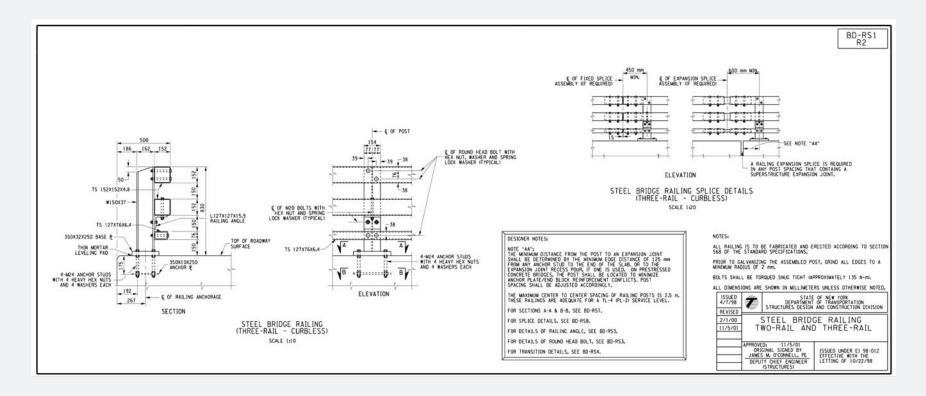
Utilized in: New York

Contact:

Harry White New York State Dept of Transportation 1220 Washington Avenue Albany, NY 12232 (518) 485-1148 Photo Not Yet Available

Curb Mounted Steel Tube Bridge Rail

Three-Rail Barrier



Curb Mounted Steel Tube Bridge Rail

Four-Rail Barrier

Height: 42"

Cost per linear foot: \$515

Test level: TL-4

Utilized in: New York

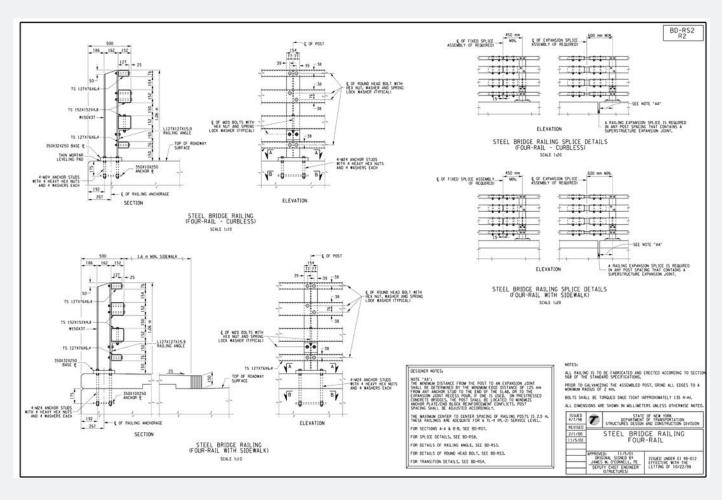
Contact:

Harry White New York State Dept of Transportation 1220 Washington Avenue Albany, NY 12232 (518) 485-1148



Curb Mounted Steel Tube Bridge Rail

Four-Rail Barrier



Curb Mounted Steel Tube Bridge Rail

Five-Rail Barrier

Height: 56"

Cost per linear foot: \$382

Test level: TL-4

Utilized in: New York

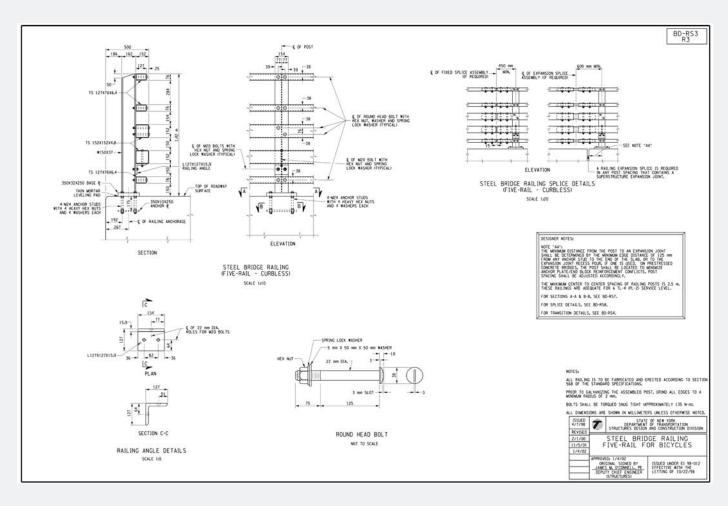
Contact:

Harry White New York State Dept of Transportation 1220 Washington Avenue Albany, NY 12232 (518) 485-1148



Curb Mounted Steel Tube Bridge Rail

Five-Rail Barrier



Steel Tube Bridge Rail, Attached to Curb

Oregon 2-Tube Curb Mount

Height: 32"

Cost per linear foot: \$90

Test level: TL-2

Utilized in: Oregon

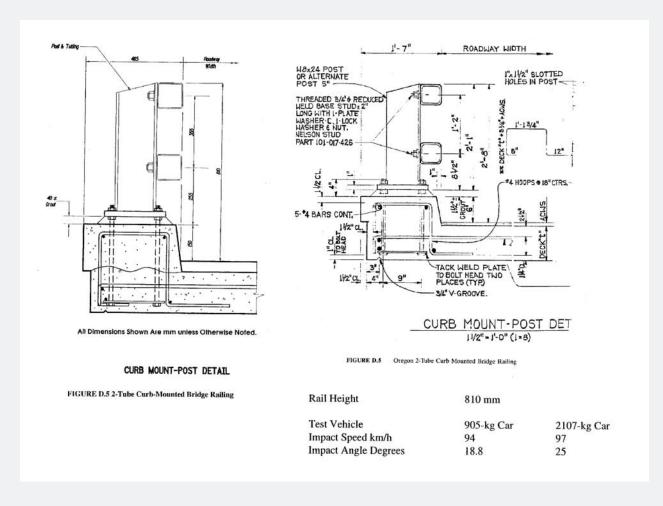
Contact:

Antony P. Stratis, P.E. Tech Center Bridge Manager Region 1 123 NW Flanders Street Portland, OR 97209 (503) 731-8490



Steel Tube Bridge Rail, Attached to Curb

Oregon 2-Tube Curb Mount



Steel Tube Bridge Rail, Attached to Curb

Oregon 3-Tube Curb Mount

Height: 42"

Cost per linear foot: \$80

Test level: TL-4

Utilized in: Oregon

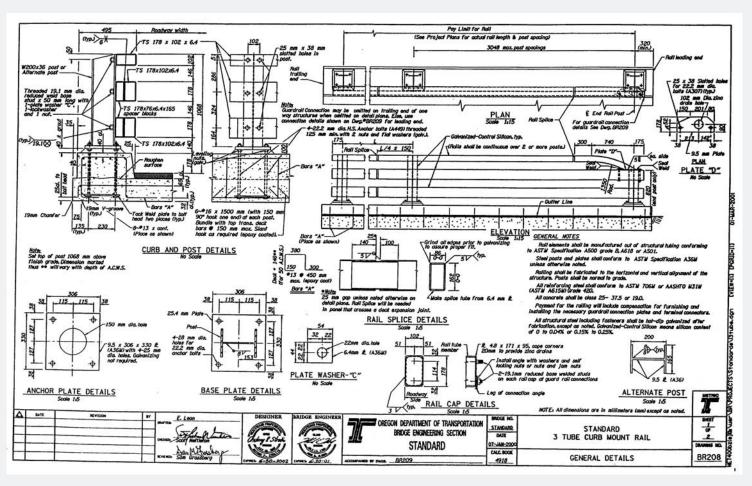
Contact:

Antony P. Stratis, P.E. Tech Center Bridge Manager Region 1 123 NW Flanders Street Portland, OR 97209 (503) 731-8490



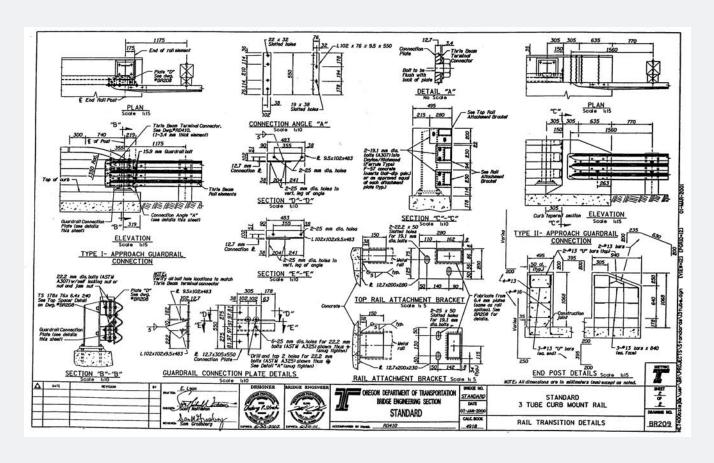
Steel Tube Bridge Rail, Attached to Curb

Oregon 3-Tube Curb Mount



Steel Tube Bridge Rail, Attached to Curb

Oregon 3-Tube Curb Mount



Steel Tube Bridge Rail, Attached to Curb

Wyoming 2-Tube Steel Railing

Height: 32"


Cost per linear foot: \$55

Test level: TL-4

Utilized in: Wyoming

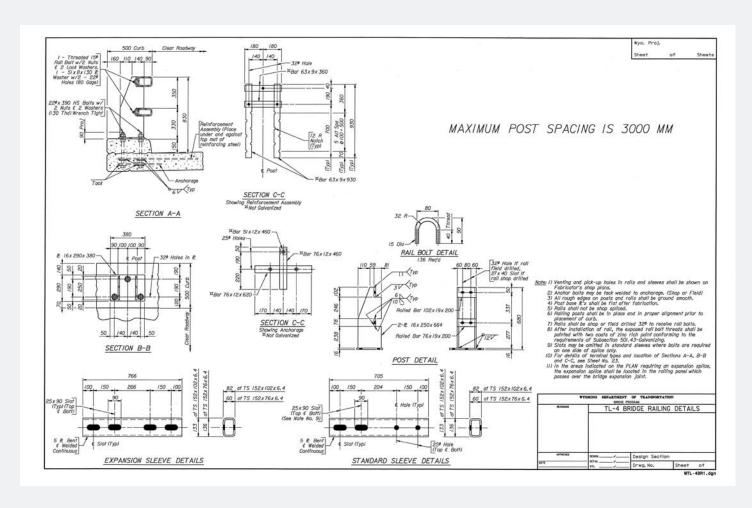
Contact:

Lee Potter, P.E. Federal Highway Admin, Wyoming Division 2617 E. Lincolnway, Suite D Cheyenne, WY 82001 (307) 772-2004 ext 146



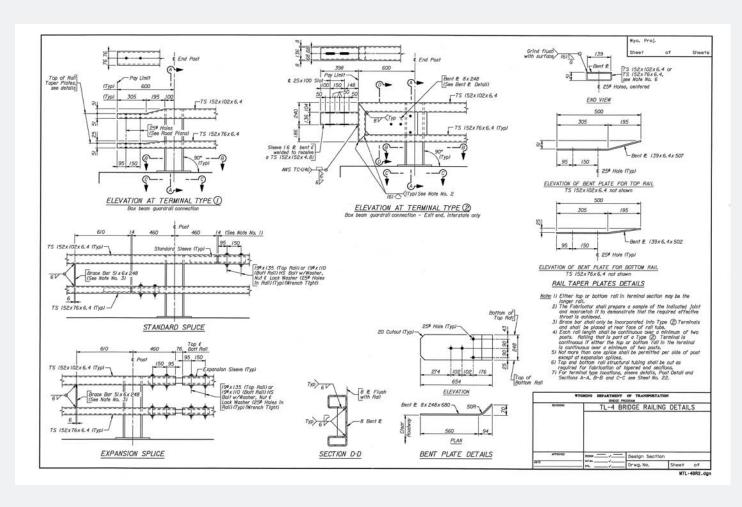
Steel Tube Bridge Rail, Attached to Curb

Wyoming 2-Tube Steel Railing



Steel Tube Bridge Rail, Attached to Curb

Wyoming 2-Tube Steel Railing



Steel Tube Bridge Rail, Attached to Curb

Wyoming 2-Tube, Curb-Mounted

Height: 29"

Cost per linear foot: \$53

Test level: TL-3

Utilized in: Wyoming

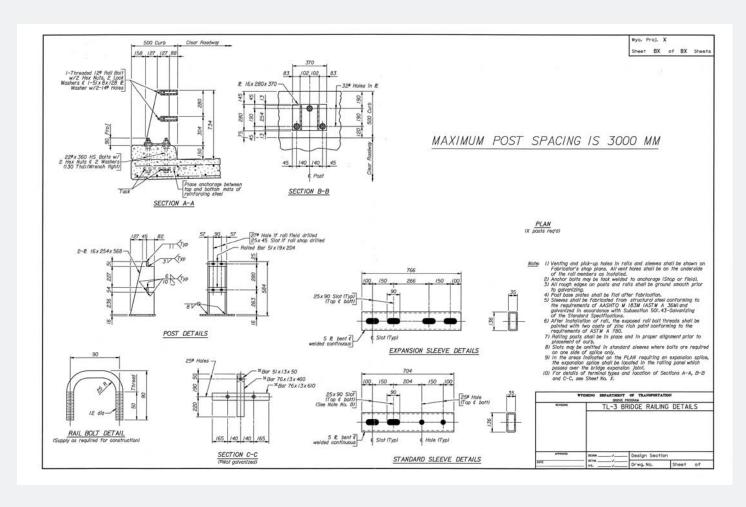
Contact:

Lee Potter, P.E. Federal Highway Admin, Wyoming Division 2617 E. Lincolnway, Suite D Cheyenne, WY 82001 (307) 772-2004 ext 146



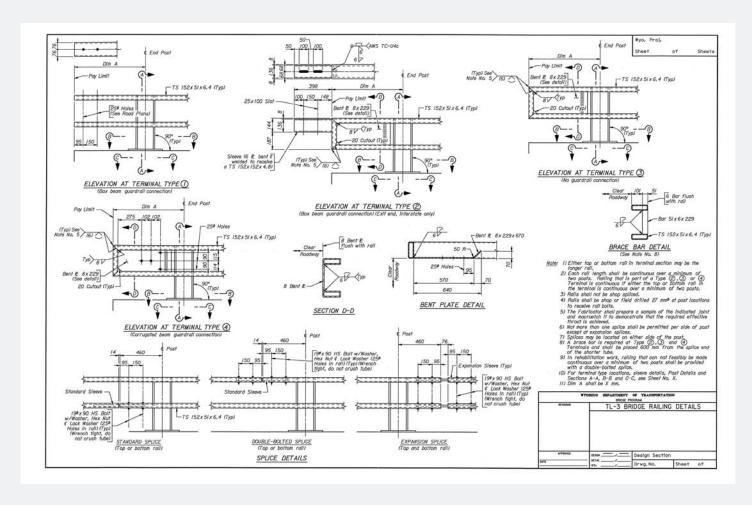
Steel Tube Bridge Rail, Attached to Curb


Wyoming 2-Tube, Curb-Mounted



Steel Tube Bridge Rail, Attached to Curb

2-Tube, Curb-Mounted





Name	Location	Test Level
32" New Jersey Shape Concrete Barrier	California	TL-4
Type 80 & 80 SW Concrete Barrier	California	TL-4
Baltimore Washington Parkway Stone Rail	Federal Lands	TL-2
Federal Lands Modified Kansas Corral Bridge Rail	Federal Lands	TL-2
Natchez Trace Concrete Bridge Rail	Federal Lands	TL-2
New Jersey Barrier	Georgia	TL-4
Vertical Parapet with Single-Pipe Aluminum Handrail	Georgia	TL-4
Vertical Parapet with Two- Pipe Aluminum Handrail	Georgia	TL-2 page 1 of 4

Name	Location	Test Level
Vertical Parapet with Security Fence	Georgia	TL-4
Iowa Concrete Open Railing	Iowa	TL-2
Iowa Concrete Block Railing Retrofit	Iowa	TL-4
Modified Kansas Corral Rail	Kansas	TL-2
Kansas 32" Corral Rail	Kansas	TL-4
42" Single Slope Concrete Barrier	Missouri	TL-5
Concrete Beam and Post	Nebraska	TL-2
Nebraska Open Concrete Bridge Rail	Nebraska	TL-4
TR1 Modified Bridge Rail	Oklahoma	TL-2
		page 2 of 4

Subsection	Name	Location	Test Level
	Parapet Flush Mount	Oregon	TL-4
	Parapet Sidewalk Mount	Oregon	TL-4
	Type T501SW	Texas	TL-4
	Type C411	Texas	TL-2
	Type T203	Texas	TL-3
	Texas Type T411 Aesthetic Rail	Texas	TL-2
	Texas TT Rail	Texas	TL-6
	NJ Barrier	Missouri	TL-4
Vertical Concrete Parapet with Aluminum Tube Bridge Rail	New Jersey Concrete Barrier	California	TL-4
	Type 26 Concrete Barrier with Sidewalk	California	TL-2
			page 3 of 4

Subsection	Name	Location	Test Level
Vertical Concrete Parapet with Aluminum Tube Bridge Rail	Type 732 Concrete Barrier	California	TL-4
	Type 736 Concrete Barrier	California	TL-4
	Type 742 Concrete Barrier	California	TL-5
Aluminum Tube Bridge Rails	LB Foster Precast NJ Shape, Bolted Down	New Jersey	TL-4
	California Type 20	California	TL-3
New Jersey Barrier with Rail	New Jersey Barrier w/22" Steel Bicycle Rail	Georgia	TL-4
	Bicycle Rail Attachment to Safety Shape Concrete Rail	Minnesota	TL-4
	New Jersey Safety Shape Parapet	Nevada	TL-3
	Type HT	Texas	TL-5
	Type T501	Texas	TL-6 page 4 of 4

Vertical Concrete Parapet

32" New Jersey Shape Concrete Barrier

Height: 32"

Cost per linear foot: \$47

> Test level: TL-4

Utilized in: California

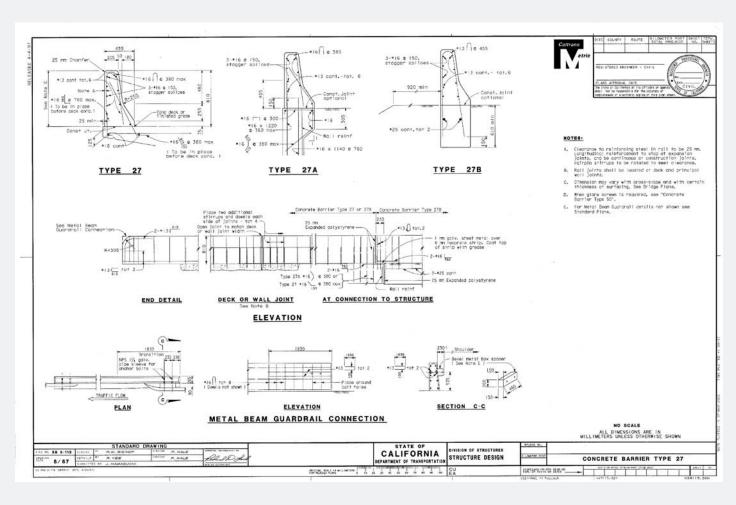
Contact: Nahed Abdin

of Transportation 1801 30th Street, FM1-2/9I Sacramento, CA 95816 (916) 227-8805



Vertical Concrete Parapet

32" New Jersey Shape Concrete Barrier



Aluminum Tube Bridge Rail

Type 80 and 80 SW Concrete Barrier

Height: 32"

Cost per linear foot: \$150

Test level: TL-4

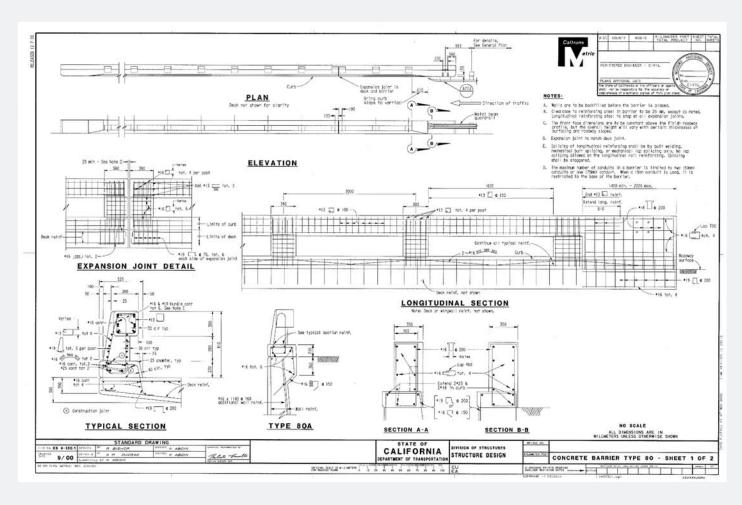
Utilized in: California

Contact:

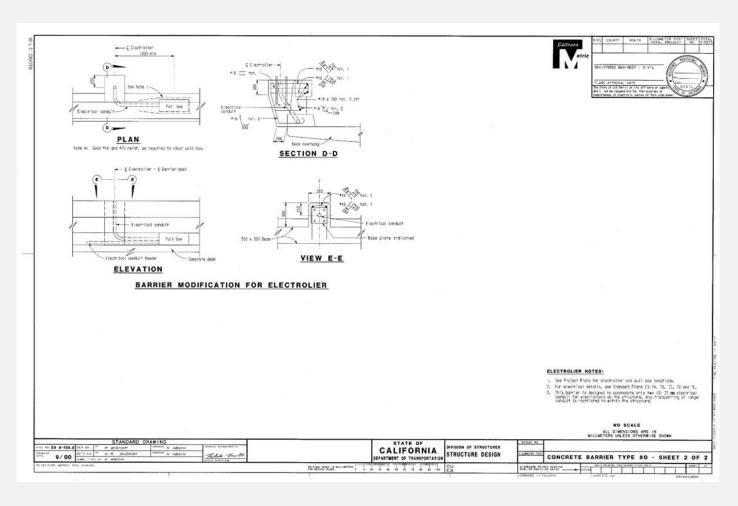
Nahed Abdin California Dept of Transportation 1801 30th Street, FM1-2/9I Sacramento, CA 95816 (916) 227-8805



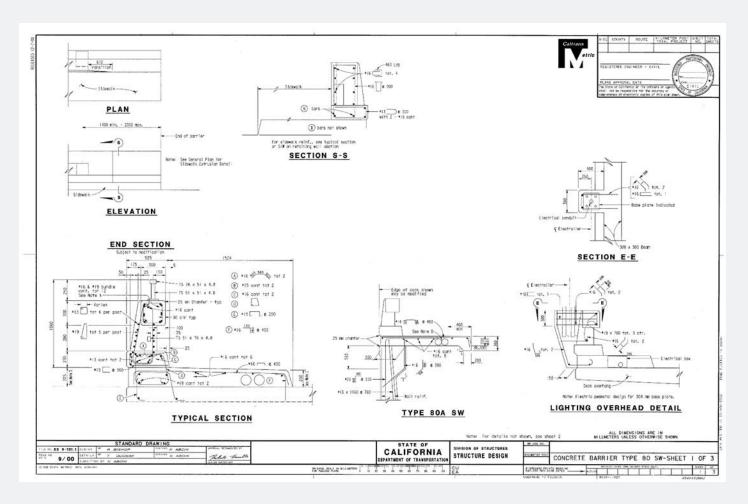
Aluminum Tube Bridge Rail




Aluminum Tube Bridge Rail



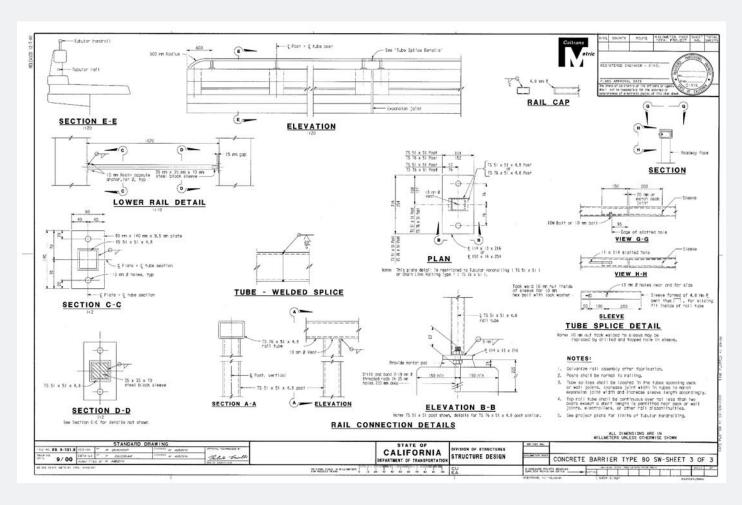
Aluminum Tube Bridge Rail



Aluminum Tube Bridge Rail



Aluminum Tube Bridge Rail



Vertical Concrete Parapet

Baltimore Washington Parkway Stone Rail

Height: 32"

Cost per linear foot: \$300


Test level: TL-3

Utilized in:

Baltimore Washington Parkway, Maryland

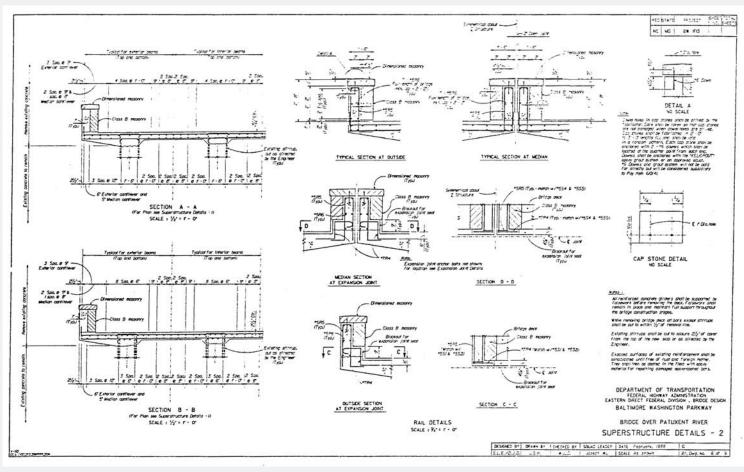
Contact:

Mark Clabaugh, P.E. Federal Lands Bridge Office 21400 Ridgetop Circle Sterling, VA 20166 (703) 404-6235



Vertical Concrete Parapet

Baltimore Washington Parkway Stone Rail



Vertical Concrete Parapet

Federal Lands Modified Kansas Corral Bridge Rail

Height: 27"

Cost per linear foot: \$90

Test level: TL-2

Utilized in: Federal Lands

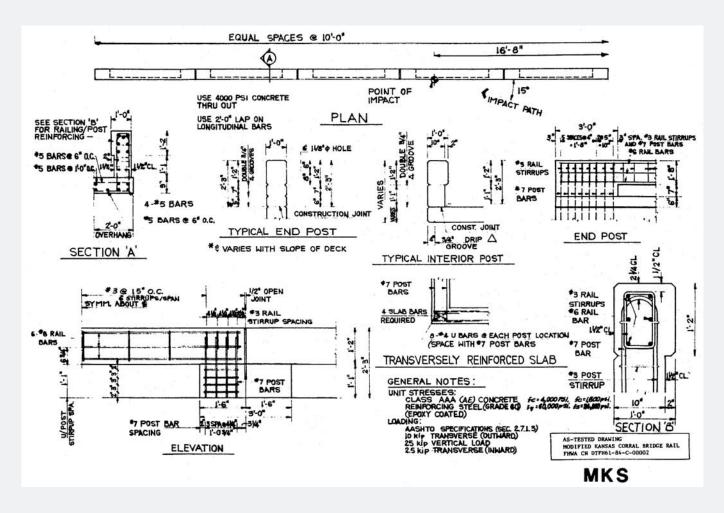
Contact:

Mark Clabaugh, P.E. Federal Lands Bridge Office 21400 Ridgetop Circle Sterling, VA 20166 (703) 404-6235



Vertical Concrete Parapet

Federal Lands Modified Kansas Corral Bridge Rail



Vertical Concrete Parapet

Natchez Trace Concrete Bridge Rail

Height: 32.5"

Cost per linear foot: \$90

Test level: TL-3

Utilized in: Federal Lands

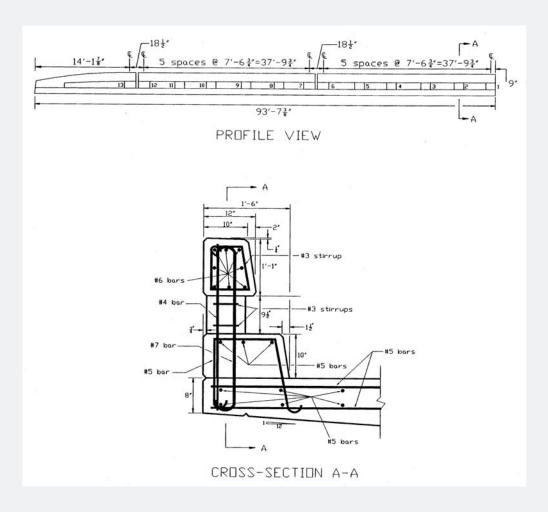
Contact:

Mark Clabaugh, P.E. Federal Lands Bridge Office 21400 Ridgetop Circle Sterling, VA 20166 (703) 404-6235



Vertical Concrete Parapet

Natchez Trace Concrete Bridge Rail



Vertical Concrete Parapet

New Jersey Barrier

Height: 32"

Cost per linear foot:

\$34

Test level:

TL-4

Utilized in:

Georgia

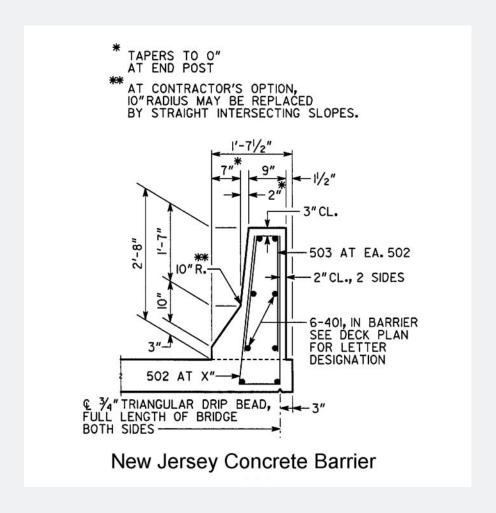
Contact:

Paul Liles Georgia Dept of Transportation No. 2 Capitol Square, SW Atlanta, GA 30334 (404) 656-5280



Vertical Concrete Parapet

New Jersey Barrier



Vertical Concrete Parapet

Vertical Parapet with Single-Pipe Aluminum Handrail

Height: 42"

Cost per linear foot: \$80

Test level: TL-4

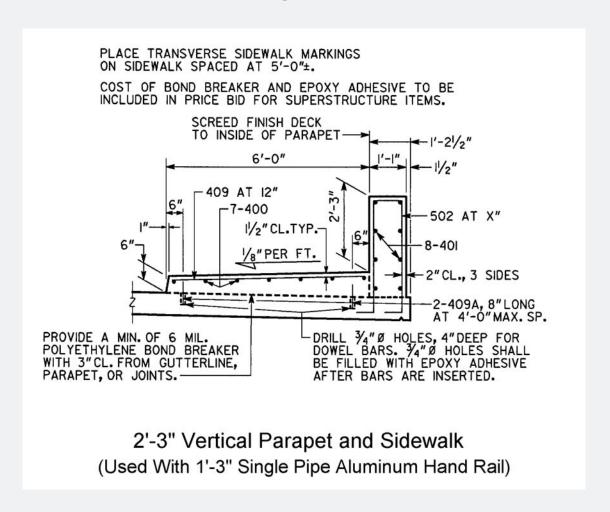
Utilized in: Georgia

Contact:
Paul Liles
Georgia Dept of Transportation
No. 2 Capitol Square, SW
Atlanta, GA 30334
(404) 656-5280



Vertical Concrete Parapet

Vertical Parapet with Single-Pipe Aluminum Handrail



Vertical Concrete Parapet

Vertical Parapet with Two-Pipe Aluminum Handrail

Height: 42"

Cost per linear foot: \$90

Test level: TL-2

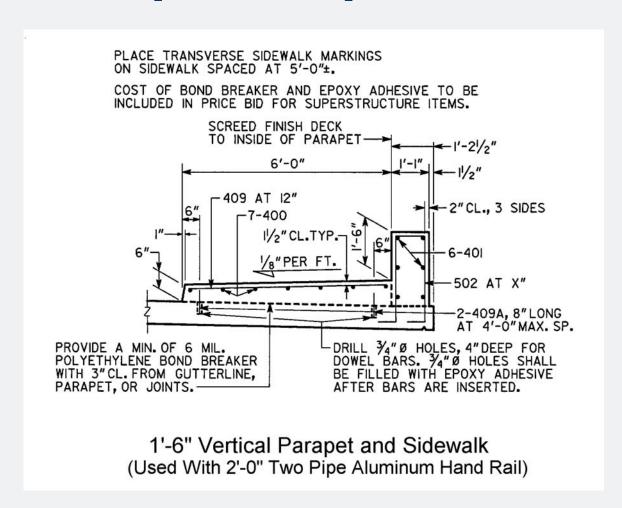
Utilized in: Georgia

Contact:
Paul Liles
Georgia Dept of Transportation
No. 2 Capitol Square, SW
Atlanta, GA 30334
(404) 656-5280



Vertical Concrete Parapet

Vertical Parapet with Two-Pipe Aluminum Handrail



Vertical Concrete Parapet

Vertical Parapet with Security Fence

Height: 34"

Cost per linear foot: \$55

Test level: TL-4

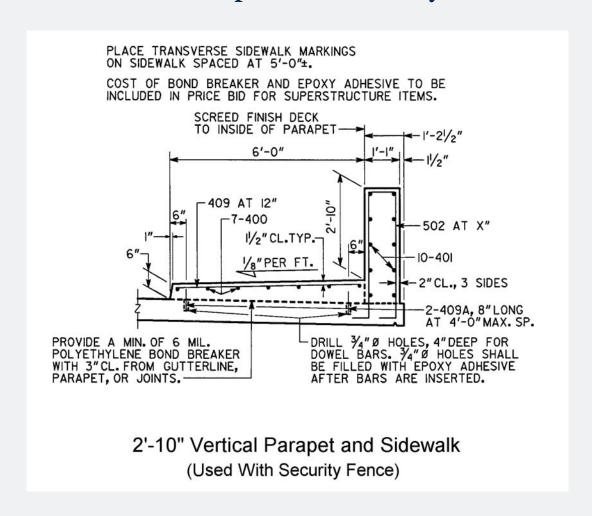
Utilized in: Georgia

Contact:
Paul Liles
Georgia Dept of Transportation
No. 2 Capitol Square, SW
Atlanta, GA 30334
(404) 656-5280



Vertical Concrete Parapet

Vertical Parapet with Security Fence



Vertical Concrete Parapet

Vertical Parapet with Security Fence

FENCE NOTES: 1. FENCE SHALL BE 9 GAGE CHAIN LINK ZINC COATED TWO INCH SECURITY FENCE. 2. 4" SLEEVE SHALL BE CAST IN THE PARAPET. NON-SHRINK GROUT SHALL BE ALLOWED TO CURE FOR THREE DAYS BEFORE FENCE FABRIC IS INSTALLED. 3. PROVIDE EXPANSION SLEEVE FOR ALL RAILS TO MATCH SUPERSTRUCTURE JOINTS. 4. FOR POST SPACING, SEE BRIDGE SHEET X. 5. FOR FURTHER DETAILS, SEE GEORGIA DOT SPECIFICATIONS SECTIONS 643 AND 894. 6. FABRIC SHALL BE FASTENED TO POST AT INTERVALS NOT GREATER THAN 14". ZINC COATED FENCE-ZINC COATED FENCE-2%" PULL POST ---TRUSS BRACING-POST VERT. ZINC COATED TENSION BAR BANDS @ 12" C/C MAX. -21/2" 8 PIPE END POST PARAPET FENCE ELEVATION FENCE POST DETAIL

* NON-SHRINK PORTLAND CEMENT GROUT, TROWEL TO PROVIDE POSITIVE DRAINAGE.

Vertical Concrete Parapet

Iowa Concrete Open Railing

Height: 29"

Cost per linear foot: \$36

Test level: TL-2

Utilized in: Iowa

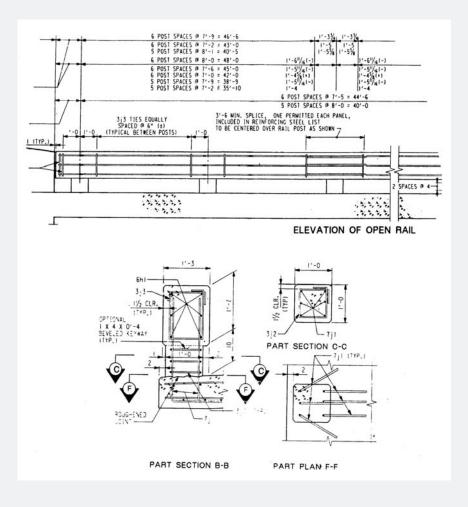
Contact:

Norman McDonald Iowa Dept of Transportation 800 Lincoln Way Ames, IA 50010 (515) 239-1101



Vertical Concrete Parapet

Iowa Concrete Open Railing



Vertical Concrete Parapet

Iowa Concrete Block Railing Retrofit

Height: 34"

Cost per linear foot: \$40

Test level: TL-4

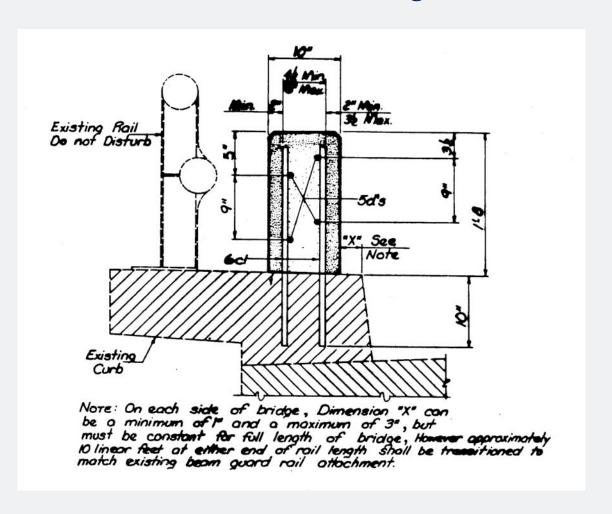
Utilized in: Iowa

Contact:
Norman McDonald
Iowa Dept of Transportation
800 Lincoln Way
Ames, IA 50010
(515) 239-1101



Vertical Concrete Parapet

Iowa Concrete Block Railing Retrofit



Vertical Concrete Parapet

Modified Kansas Corral Rail

Height: 27"

Cost per linear foot: \$35 (w/out curb) \$41 (w/ curb)

Test level: TL-2

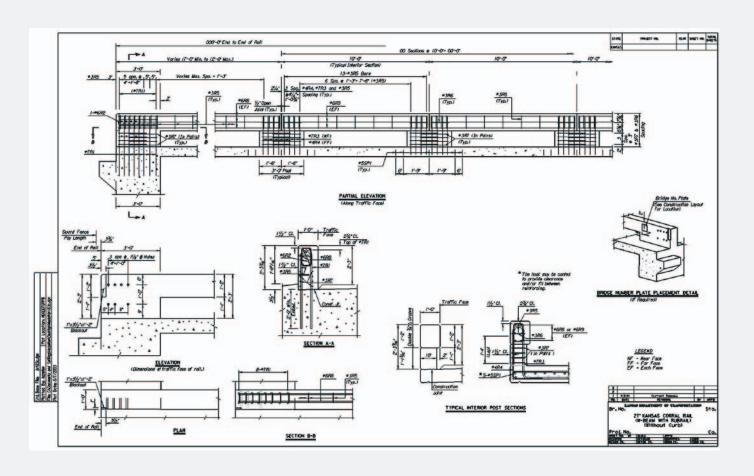
Utilized in: Kansas

Contact:
Kenneth F. Hurst
Kansas DOT
700 Harrison, 13th Floor
Topeka, KS 66603-3754
(785) 296-3761



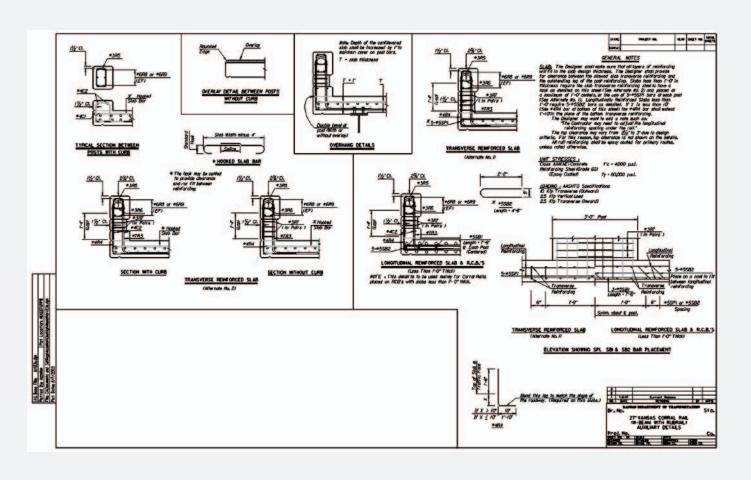
Vertical Concrete Parapet

Modified Kansas Corral Rail



Vertical Concrete Parapet

Modified Kansas Corral Rail



Vertical Concrete Parapet

Kansas 32" Corral Rail

Height: 32"

Cost per linear foot: \$42 (w/out curb) \$48 (w/ curb)

Test level: TL-4

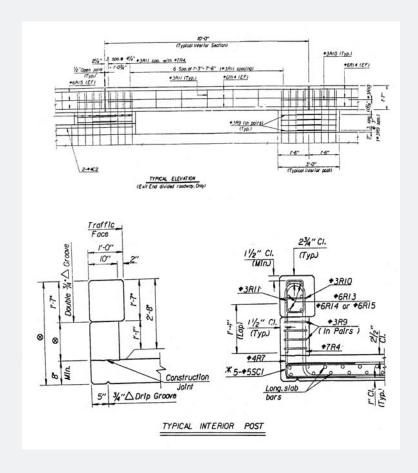
Utilized in: Kansas

Contact:
Kenneth F. Hurst
Kansas DOT
700 Harrison, 13th Floor
Topeka, KS 66603-3754
(785) 296-3761



Vertical Concrete Parapet

Kansas 32" Corral Rail



Vertical Concrete Parapet

42" Single Slope Concrete Barrier

Height: 42"

Cost per linear foot: \$70-75

Test level: TL-5

Utilized in: Missouri

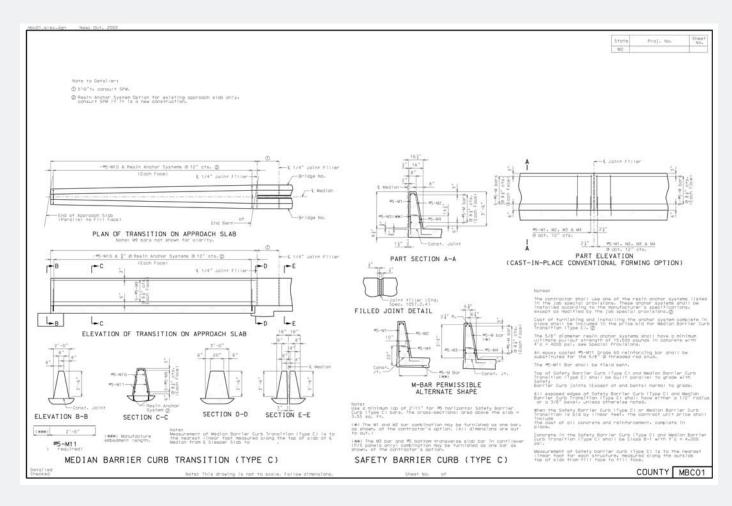
Contact:

Peter Clogston, P.E. Federal Highway Admin, Missouri Division Office 209 Adams Street Jefferson City, MO 65101 (573) 638-2613



Vertical Concrete Parapet

42" Single Slope Concrete Barrier



Vertical Concrete Parapet

Concrete Beam and Post

Height: 29"


Cost per linear foot: \$__

Test level: TL-2

Utilized in: Nebraska

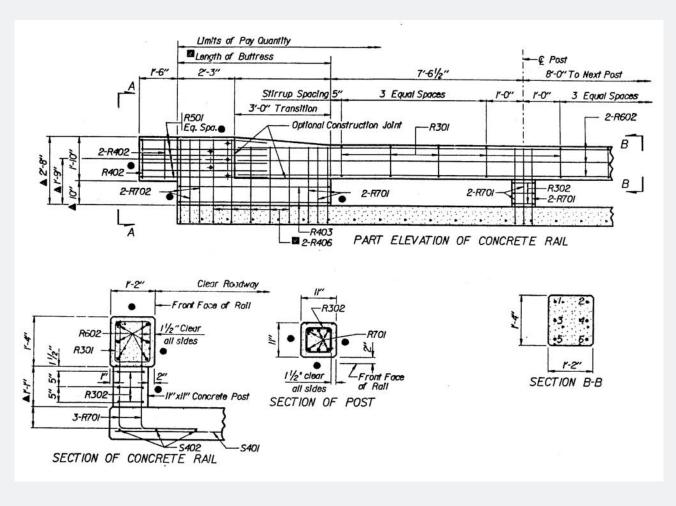
Contact:

Milo D. Cress Federal Highway Administration 100 Centennial Mall-North Room 220 Lincoln, NE 68508 (402) 437-5977



Vertical Concrete Parapet

Concrete Beam and Post



Vertical Concrete Parapet

Nebraska Open Concrete Bridge Rail

Height: 29"

Cost per linear foot: \$__

Test level: TL-4

Utilized in: Nebraska

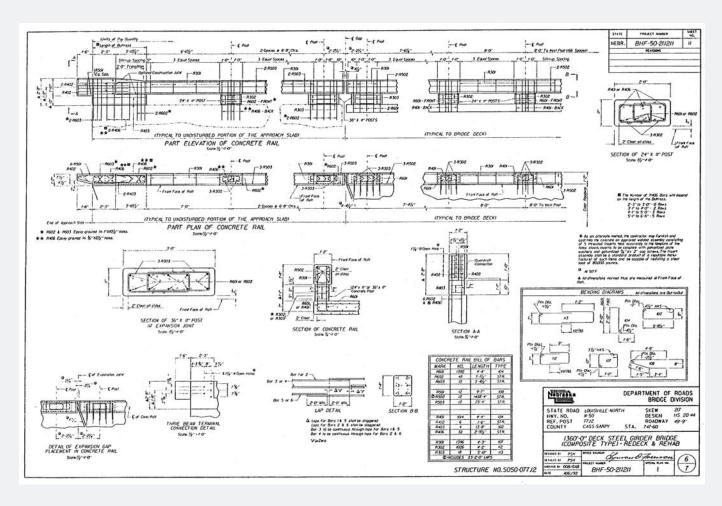
Contact:

Milo D. Cress Federal Highway Administration 100 Centennial Mall-North Room 220 Lincoln, NE 68508 (402) 437-5977



Vertical Concrete Parapet

Nebraska Open Concrete Bridge Rail



Vertical Concrete Parapet

TR1 Modified Bridge Rail

Height: 29"

Cost per linear foot: \$35

Test level: TL-2

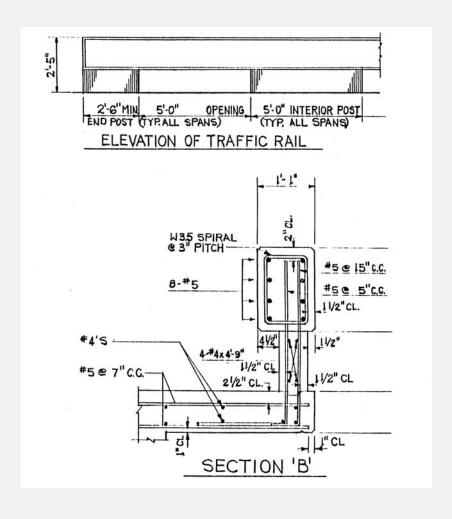
Utilized in: Oklahoma

Contact:
Greg Allen
Oklahoma Dept
of Transportation
200 N.E. 21st Street
Oklahoma City, OK 73105
(405) 521-2606



Vertical Concrete Parapet

TR1 Modified Bridge Rail



Vertical Concrete Parapet

Parapet Flush Mount

Height: 54"

Cost per linear foot: \$92

Test level: TL-4

Utilized in: Oregon

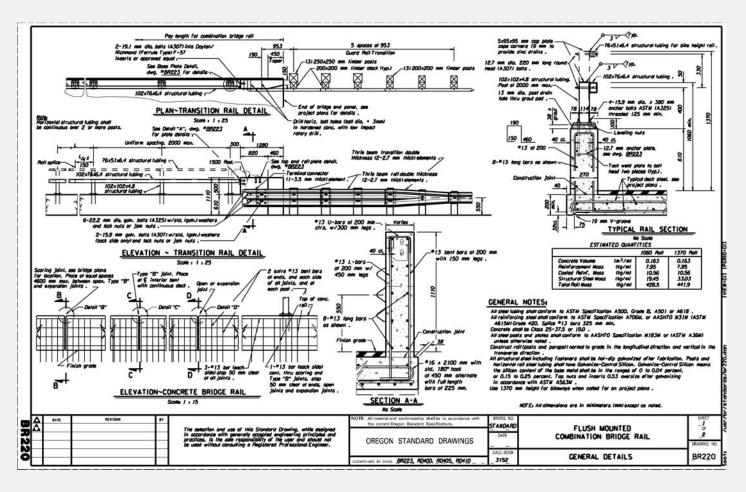
Contact:

Antony P. Stratis, P.E. Tech Center Bridge Manager Region 1 123 NW Flanders Street Portland, OR 97209 (503) 731-8490



Vertical Concrete Parapet

Parapet Flush Mount



Vertical Concrete Parapet

Parapet Sidewalk Mount

Height: 54"

Cost per linear foot: \$92

Test level: TL-4

Utilized in: Oregon

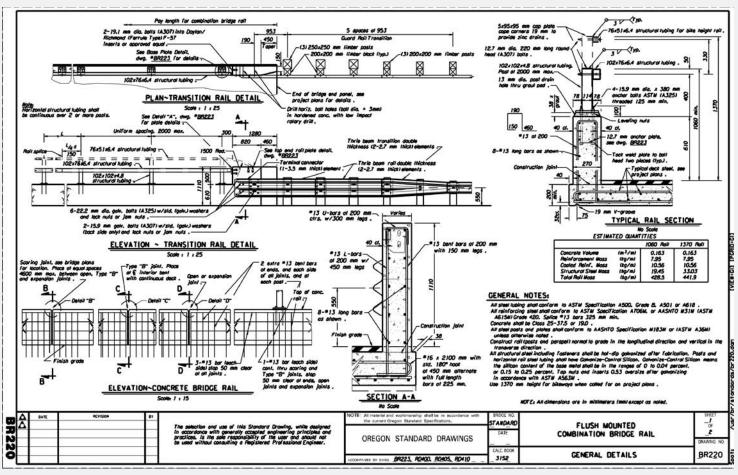
Contact:

Antony P. Stratis, P.E. Tech Center Bridge Manager Region 1 123 NW Flanders Street Portland, OR 97209 (503) 731-8490



Vertical Concrete Parapet

Parapet Sidewalk Mount



New Jersey Barrier with Rail

Type T501SW

Height: 72"

Cost per linear foot: \$107

Test level: TL-4

Utilized in: Texas

Contact:

Mark Bloschock Texas DOT Bridge Division RA118 125 E. 11th Street Austin, TX 78701-2483 (512) 416-2178



New Jersey Barrier with Rail

Type T501SW

Plans Not Yet Available.

Vertical Concrete Parapet

Type C411

Height: 42"

Cost per linear foot: \$75

Test level: TL-2

Utilized in: Texas

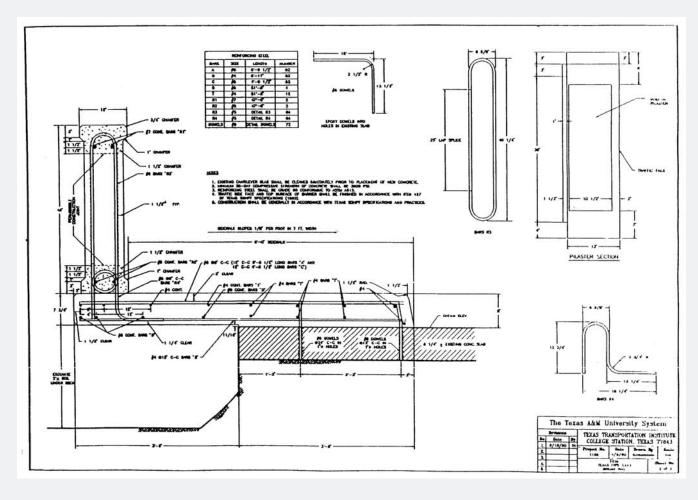
Contact:

Mark Bloschock Texas DOT Bridge Division RA118 125 E. 11th Street Austin, TX 78701-2483 (512) 416-2178



Vertical Concrete Parapet

Type C411



Vertical Concrete Parapet

Type T203

Height: 27"

Cost per linear foot: \$38

Test level: TL-3

Utilized in: Texas

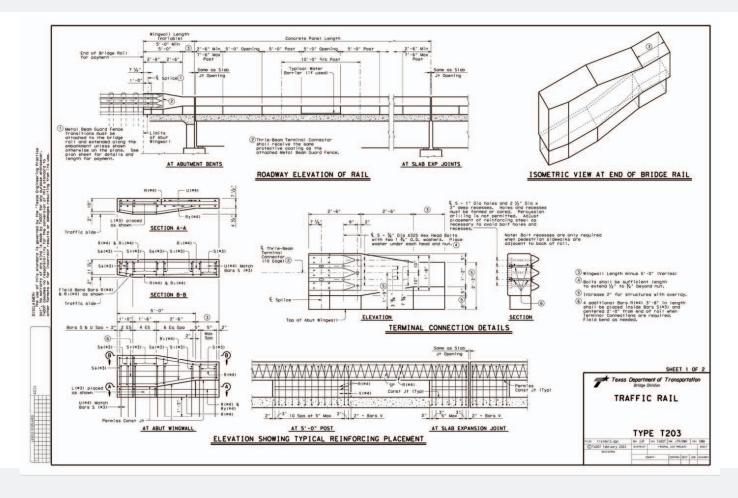
Contact:

Mark Bloschock Texas DOT Bridge Division RA118 125 E. 11th Street Austin, TX 78701-2483 (512) 416-2178



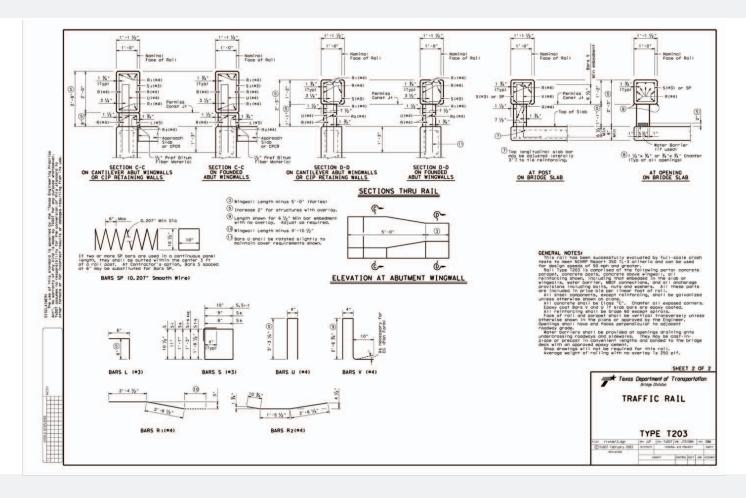
Vertical Concrete Parapet

Type T203



Vertical Concrete Parapet

Type T203



Vertical Concrete Parapet

Texas Type T411 Aesthetic Rail

Height: 32"

Cost per linear foot: \$75

Test level: TL-2

Utilized in: Texas

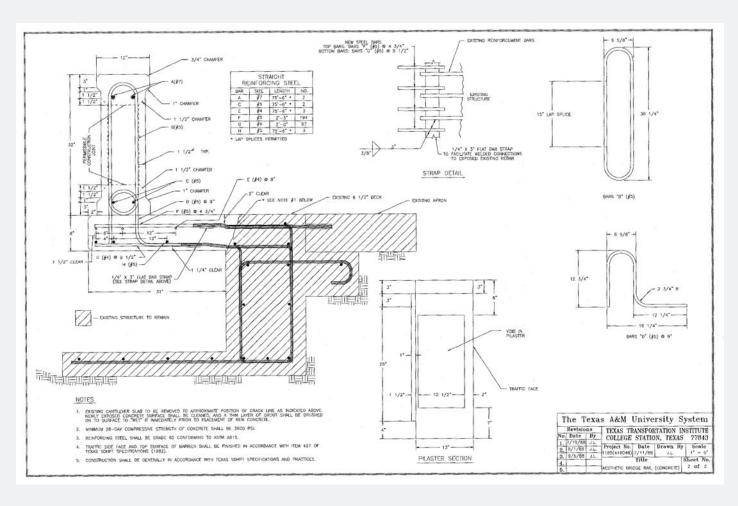
Contact:

Mark Bloschock Texas DOT Bridge Division RA118 125 E. 11th Street Austin, TX 78701-2483 (512) 416-2178



Vertical Concrete Parapet

Texas Type T411 Aesthetic Rail



Vertical Concrete Parapet

Texas TT Rail

Height: 90"

Cost per linear foot: \$250

Test level: TL-6

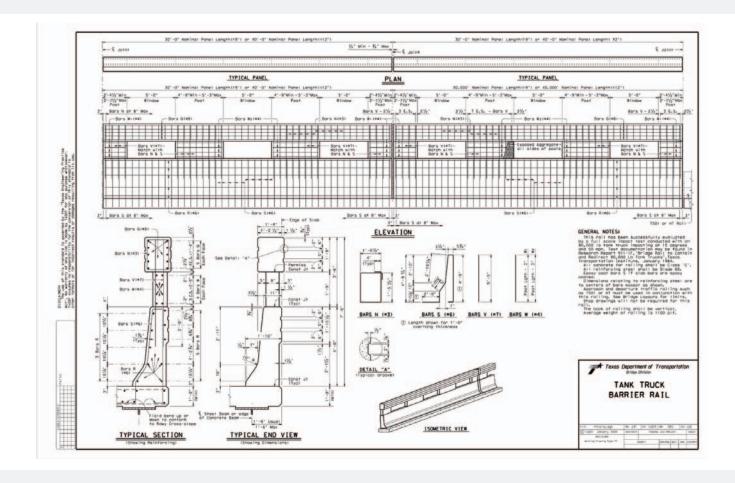
Utilized in: Texas

Contact:
Mark Bloschock
Texas DOT Bridge Division
RA118
125 E. 11th Street
Austin, TX 78701-2483
(512) 416-2178



Vertical Concrete Parapet

Texas TT Rail



Vertical Concrete Parapet

NJ Barrier

Height: 32"

Cost per linear foot: \$50-55

Test level: TL-4

Utilized in: Missouri

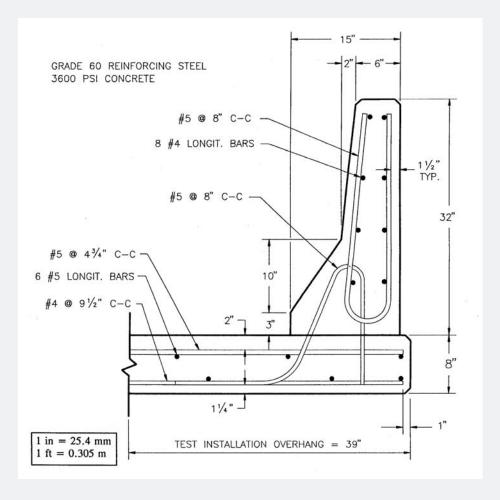
Contact:

Peter Clogston, P.E. Federal Highway Admin, Missouri Division Office, RA118 209 Adams Street Jefferson City, MO 65101 (573) 638-2613



Vertical Concrete Parapet

NJ Barrier



Vertical Concrete Parapet with Aluminum Tube Bridge Rail

New Jersey Concrete Barrier

Height: 32"

Cost per linear foot: \$50

Test level: TL-4

Utilized in: California

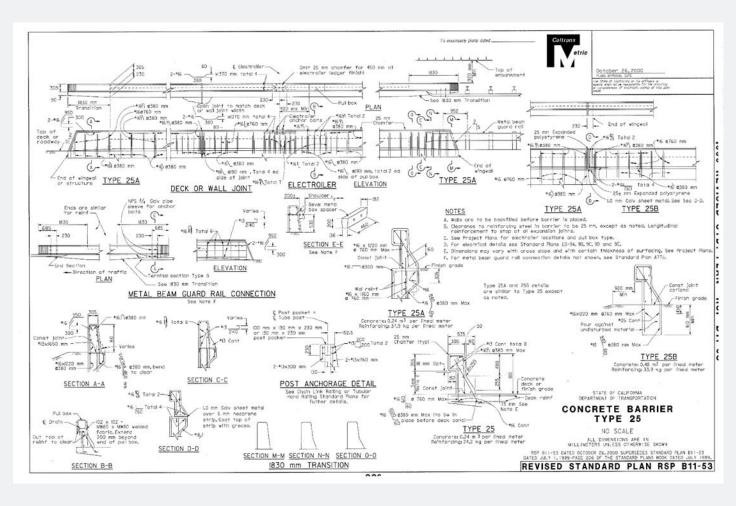
Contact:

Nahed Abdin California Dept of Transportation 1801 30th Street, FM1-2/9I Sacramento, CA 95816 (916) 227-8805



Vertical Concrete Parapet with Aluminum Tube Bridge Rail

New Jersey Concrete Barrier



Vertical Concrete Parapet with Aluminum Tube Bridge Rail

Type 26 Concrete Barrier with Sidewalk

Height: 36"

Cost per linear foot: \$90

Test level: TL-2

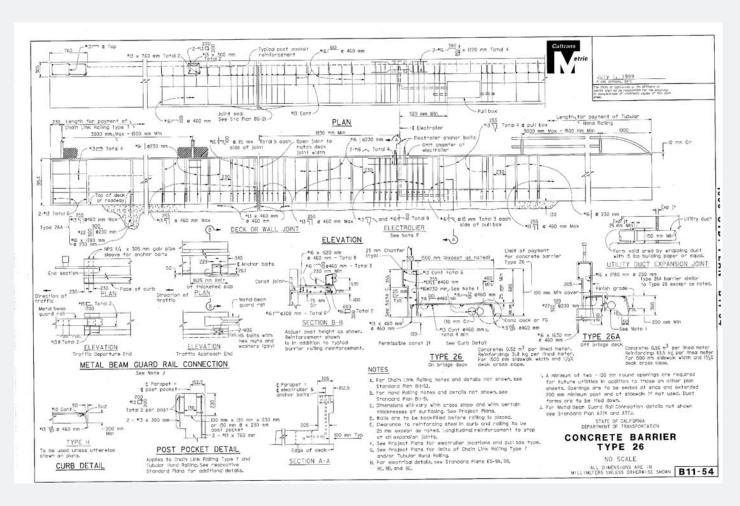
Utilized in: California

Contact:
Nahed Abdin
California Dept
of Transportation
1801 30th Street, FM1-2/9I
Sacramento, CA 95816
(916) 227-8805



Vertical Concrete Parapet with Aluminum Tube Bridge Rail

Type 26 Concrete Barrier with Sidewalk



Vertical Concrete Parapet with Aluminum Tube Bridge Rail

Type 732 Concrete Barrier

Height: 32"

Cost per linear foot: \$70

Test level: TL-4

Utilized in: California

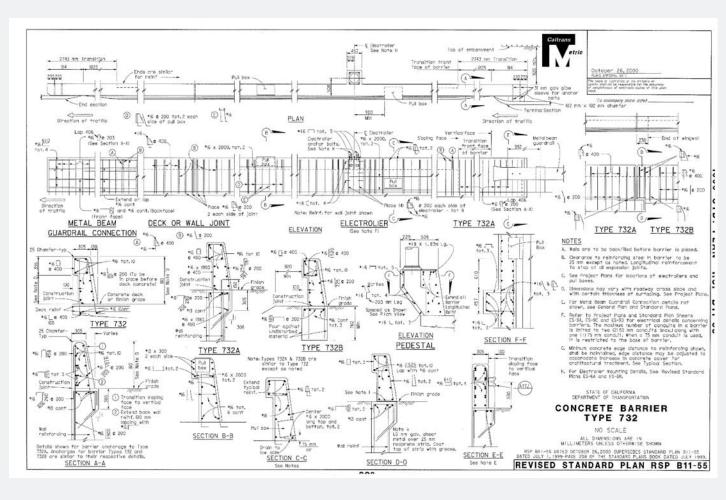
Contact:

Nahed Abdin California Dept of Transportation 1801 30th Street, FM1-2/9I Sacramento, CA 95816 (916) 227-8805



Vertical Concrete Parapet with Aluminum Tube Bridge Rail

Type 732 Concrete Barrier



Vertical Concrete Parapet with Aluminum Tube Bridge Rail

Type 736 Concrete Barrier

Height: 36"

Cost per linear foot: \$70

Test level: TL-4

Utilized in: California

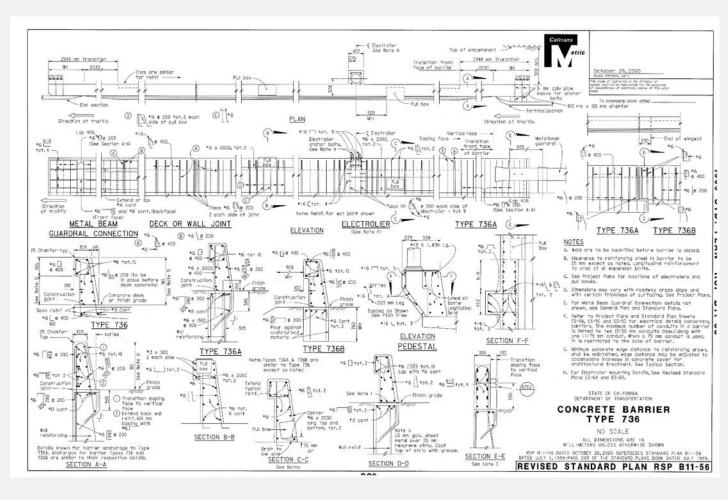
Contact:

Nahed Abdin California Dept of Transportation 1801 30th Street, FM1-2/9I Sacramento, CA 95816 (916) 227-8805



Vertical Concrete Parapet with Aluminum Tube Bridge Rail

Type 736 Concrete Barrier



Vertical Concrete Parapet with Aluminum Tube Bridge Rail

Type 742 Concrete Barrier

Height: 42"

Cost per linear foot: \$85

Test level: TL-5

Utilized in: California

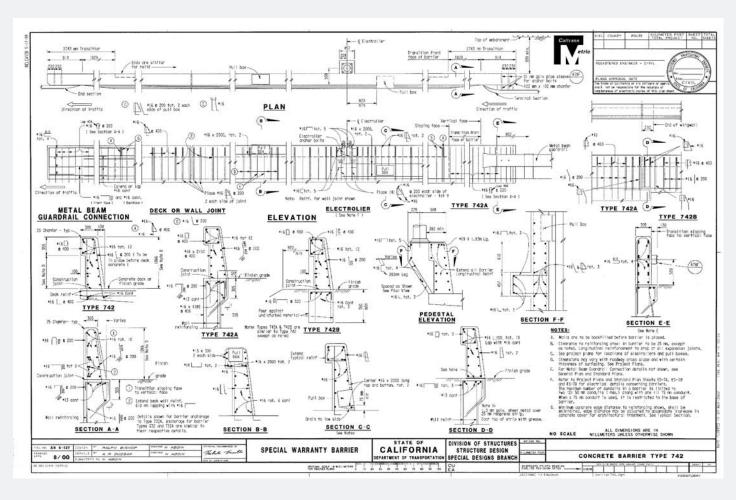
Contact:

Nahed Abdin California Dept of Transportation 1801 30th Street, FM1-2/9I Sacramento, CA 95816 (916) 227-8805



Vertical Concrete Parapet with Aluminum Tube Bridge Rail

Type 742 Concrete Barrier



Aluminum Tube Bridge Rail

LB Foster Precast NJ Shape, Bolted Down

Height: 34"

Cost per linear foot:

\$___

Test level:

TL-4

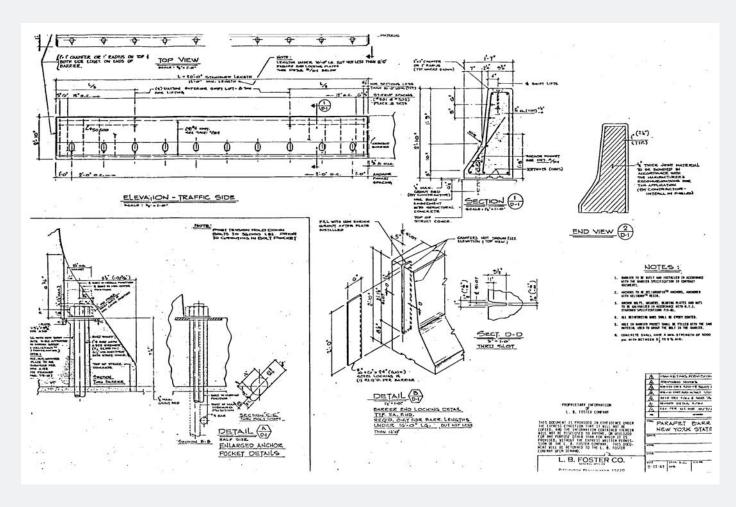
Utilized in: New Jersey

Contact:

Jose Lopez New Jersey Dept of Transportation 1035 Parkway Avenue Trenton, NJ 08625 (609) 530-2457 Photo Not Yet Available

Aluminum Tube Bridge Rail

LB Foster Precast NJ Shape, Bolted Down



Aluminum Tube Bridge Rail

California Type 20

Height: 39"

Cost per linear foot:

\$___

Test level:

TL-3

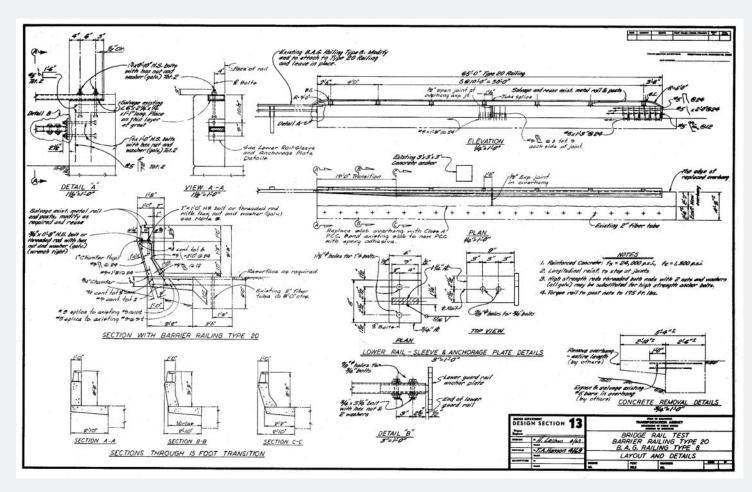
Utilized in: California

Contact:

Nahed Abdin California Dept of Transportation 1801 30th Street, FM1-2/9I Sacramento, CA 95816 (916) 227-8805 Photo Not Yet Available.

Aluminum Tube Bridge Rail

California Type 20



New Jersey Barrier with Rail

New Jersey Barrier with 22" Steel Bicycle Rail

Height: 54"

Cost per linear foot: \$68

Test level: TL-4

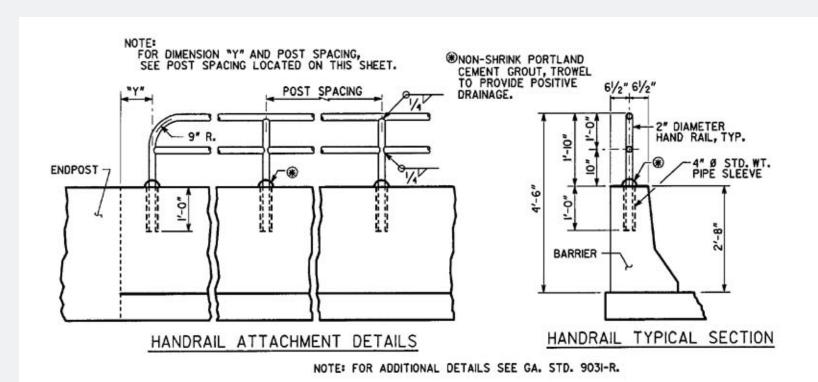
Utilized in: Georgia

Contact:
Paul Liles
Georgia Dept of Transportation
No. 2 Capitol Square, SW
Atlanta, GA 30334
(404) 656-5280



New Jersey Barrier with Rail

New Jersey Barrier with 22" Steel Bicycle Rail



New Jersey Concrete Barrier with 1'-10" Steel Bicycle Rail

New Jersey Barrier with Rail

Bicycle Rail Attachment to Safety Shape Concrete Rail

Height: 54.5"

Cost per linear foot: \$75

Test level: TL-4

Utilized in: Minnesota

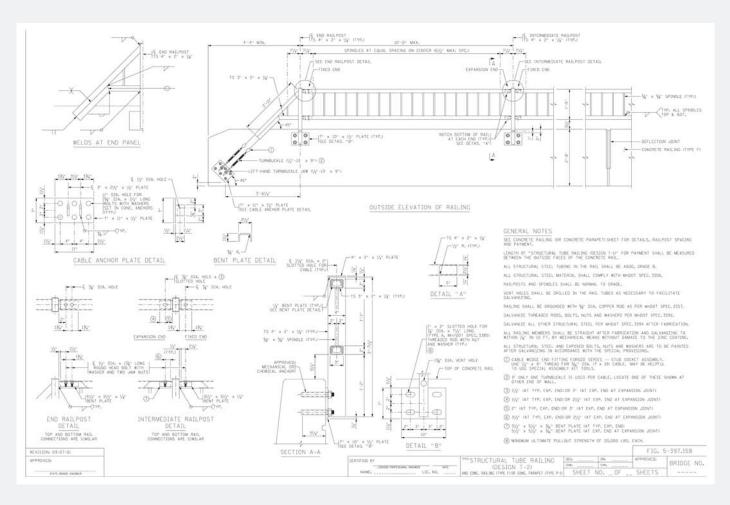
Contact:

Raymond Cekalla Minnesota DOT Bridge Office 3485 Hadley Avenue North Mail Stop 610 Oakdale, MN 55128-3307 (651) 747-2172



New Jersey Barrier with Rail

Bicycle Rail Attachment to Safety Shape Concrete Rail



New Jersey Barrier with Rail

New Jersey Safety Shape Parapet

Height: 39"

Cost per linear foot:

\$___

Test level: TL-4

Utilized in: Nevada

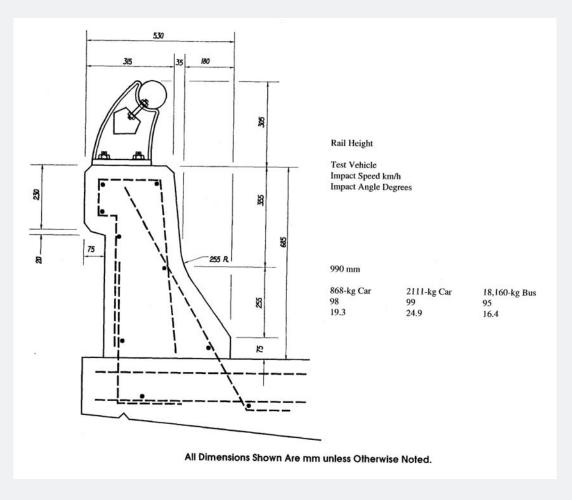
Contact:

Bill Crawford Nevada Dept of Transportation 1263 South Stewart Street Room 405 Carson City, NV 89712 (775) 888-7542



New Jersey Barrier with Rail

New Jersey Safety Shape Parapet



New Jersey Barrier with Rail

Type HT

Height: 50"

Cost per linear foot: \$95

Test level: TL-5

Utilized in: Texas

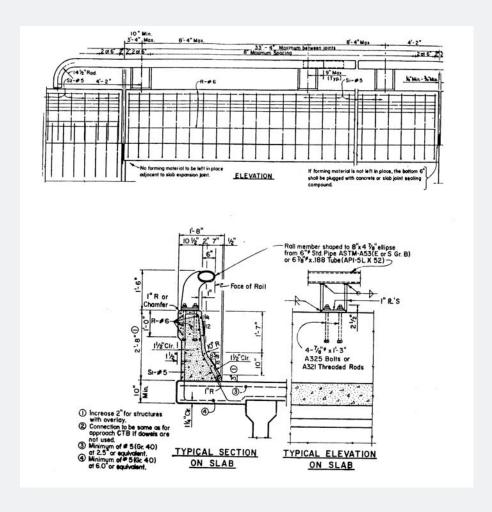
Contact:

Mark Bloschock Texas DOT Bridge Division RA118 125 E. 11th Street Austin, TX 78701-2483 (512) 416-2178




New Jersey Barrier with Rail

Type HT



F-Shape Concrete Barrier



F-SHAPE CONCRETE BARRIER

Name	Location	Test Level
32" F-Shape	Florida	TL-4
42" F-Shape	Florida	TL-5
Soundwall/F-Shape	Florida	TL-4
Vertical Face Guide, 34" Retrofit	Florida	TL-4
Vertical Face Guide, 42" Retrofit	Florida	TL-4

F-Shape Concrete Barrier/Single Slope

32" F-Shape

Height:

32"

Cost per linear foot:

\$35

Test level:

TL-4

Utilized in:

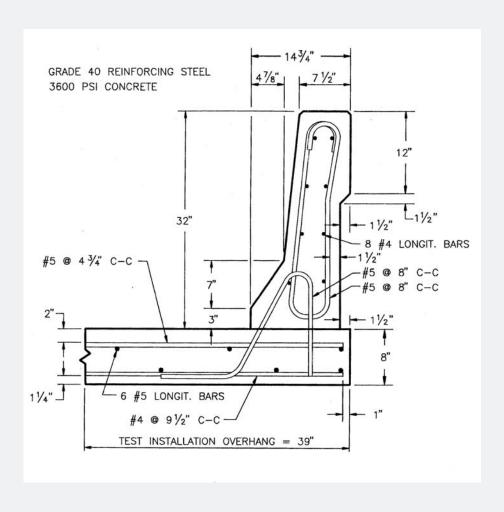
Florida

Contact:

Charles Boyd Florida Dept of Transportation 605 Suwannee Street Mail Station 33 Tallahassee, FL 32399-0450 (850) 414-4275



32" F-Shape



F-Shape Concrete Barrier/Single Slope

42" F-Shape

Height: 42"

Cost per linear foot: \$45

Test level: TL-5

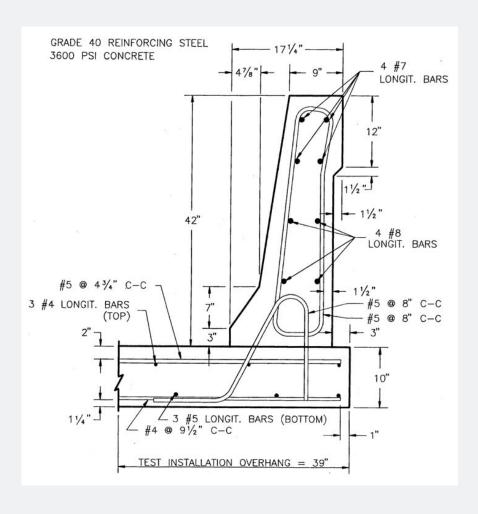
Utilized in: Florida

Contact:

Charles Boyd Florida Dept of Transportation 605 Suwannee Street Mail Station 33 Tallahassee, FL 32399-0450 (850) 414-4275



42" F-Shape



F-Shape Concrete Barrier/Single Slope

Soundwall/F-Shape

Height: 8'

Cost per linear foot: \$200

Test level: TL-4


Utilized in: Florida

Contact:

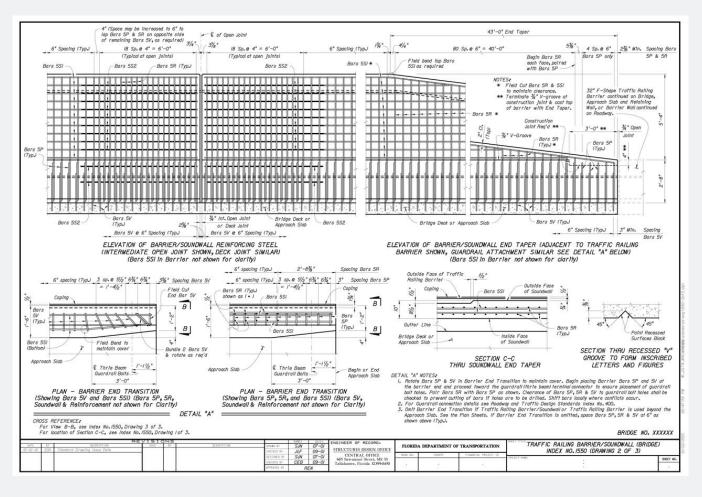
Charles Boyd Florida Dept of Transportation 605 Suwannee Street Mail Station 33 Tallahassee, Fl 32399-0450 (850) 414-4275



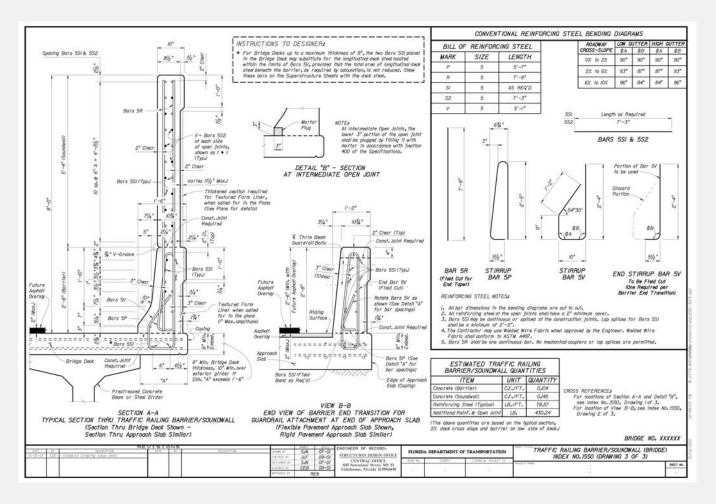
Soundwall/ F-Shape



Soundwall/ F-Shape



Soundwall/ F-Shape



F-Shape Concrete Barrier/Single Slope

Vertical Face Guide, 34" Retrofit

Height: 34"

Cost per linear foot:

\$40

Test level:

TL-4

Utilized in:


Florida

Contact:


Charles Boyd Florida Dept of Transportation 605 Suwannee Street Mail Station 33 Tallahassee, FL 32399-0450 (850) 414-4275



Vertical Face Guide, 34" Retrofit



Vertical Face Guide, 34" Retrofit



F-Shape Concrete Barrier/Single Slope

Vertical Face Guide, 42" Retrofit

Height: 42"

Cost per linear foot: \$55

Test level: TL-4

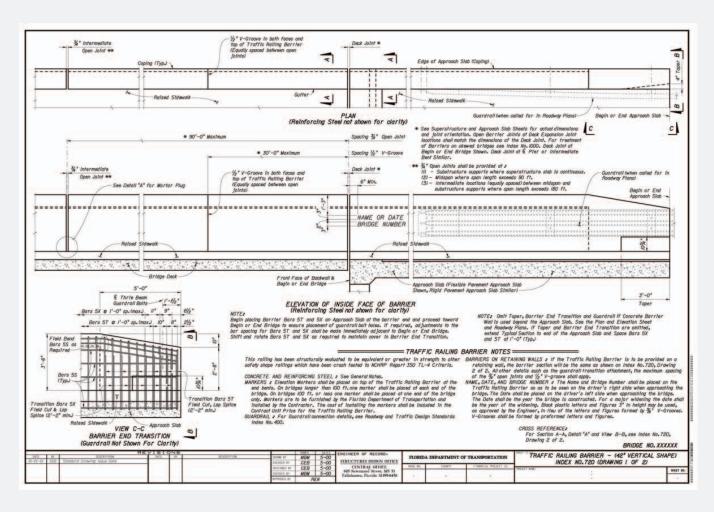
Utilized in: Florida

Contact:


Charles Boyd Florida Dept of Transportation 605 Suwannee Street Mail Station 33 Tallahassee, FL 32399-0450 (850) 414-4275



Vertical Face Guide, 42" Retrofit



TIMBER BRIDGE RAILS



TIMBER BRIDGE RAIL

Name	Location	Test Level
Timber Rail 3 Bridge Rail	Oklahoma	TL-2
Panel-Lam Timber Vehicle Bridge Rail	?	TL-?
Curb-Type Glu-Lam Rail for Longitudinal Timber Decks	?	TL-1
Glu-Lam Rail with Steel Box Attachment, side mount	?	TL-2
Glu-Lam Timber Rail with Curb, GC8000 design	?	TL-4
Timber Curbs for Longitudinal Timber Decks	?	Below TL-1
W-Beam Breakaway Timber Post Railing	?	TL-1
Steel Thrie-Beam Rail,	?	TL-2
side mount		page 1 of 2

TIMBER BRIDGE RAIL

Name	Location	Test Level
Steel Thrie-Beam Rail with Upper Channel, TCB8000 design	?	TL-4
W-Beam Breakaway Steel Post Railing	?	TL-1
		page 2 of 2

Timber Bridge Rail

Timber Rail 3 Bridge Rail

Height: 27"

Cost per linear foot:

\$___


Test level:

TL-3

Utilized in:

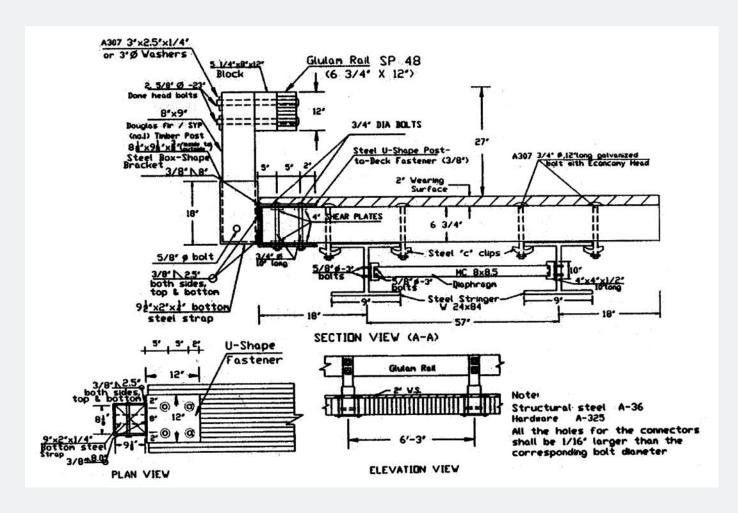
Contact:

_



Timber Bridge Rail

Timber Rail 3 Bridge Rail



Timber Bridge Rail

Panel-Lam Timber Vehicle Bridge Rail

Height: 48"

Cost per linear foot:

\$___

Test level:

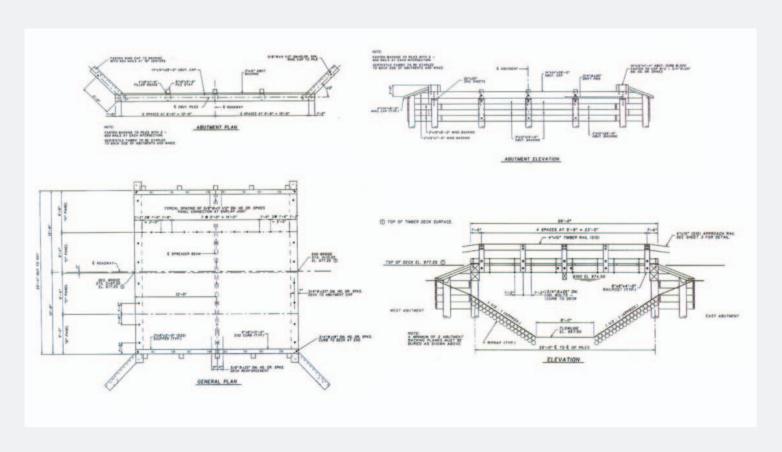
Utilized in:

Contact:

Nahed Abdin California Dept of Transportation 1801 30th Street, FM1-2/9I Sacramento, CA 95816 (916) 227-8805 Photo Not Yet Available

Timber Bridge Rail

Panel-Lam Timber Vehicle Bridge Rail



Timber Bridge Rail

Curb-Type Glu-Lam Rail for Longitudinal Timber Decks

Height: 21"

Cost per linear foot:

\$___

Test level: TL-1

Utilized in:

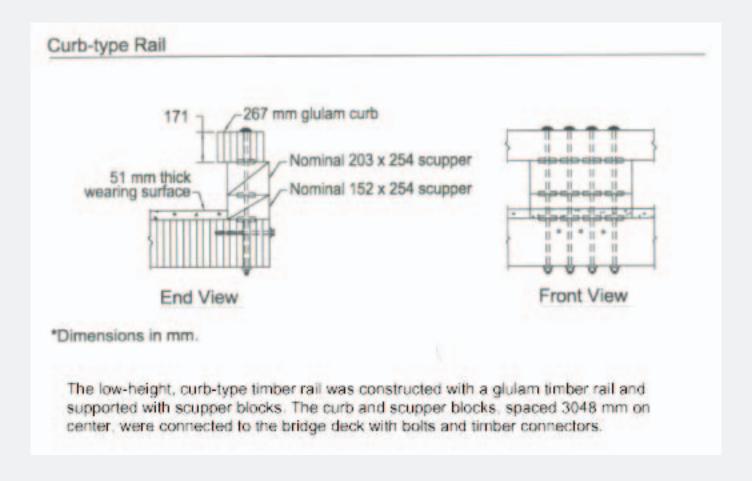
Contact:

Ronald K. Faller, Ph.D., P.E. Research Assistant Professor Midwest Roadside Safety Facility University of Nebraska-Lincoln 527 Nebraska Hall Lincoln, NE 68588-0529 (402) 472-6864



Timber Bridge Rail

Curb-Type Glu-Lam Rail for Longitudinal Timber Decks



Timber Bridge Rail

Glu-Lam Rail with Steel Box Attachment, side mount

Height: 32"

Cost per linear foot:


\$___

Test level: TL-2

Utilized in:

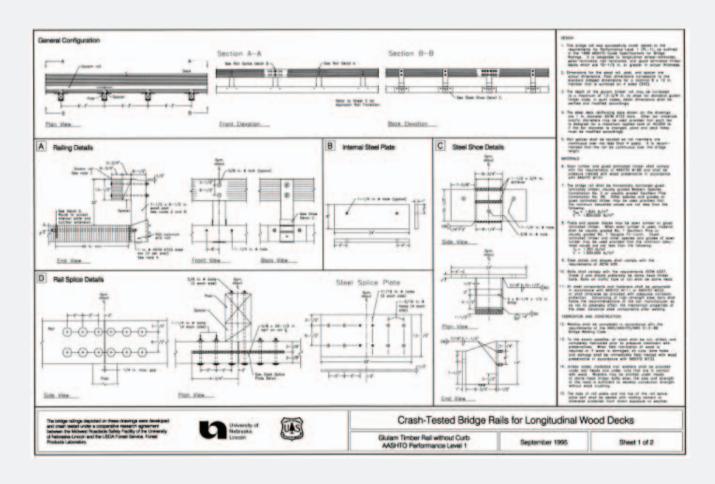
Contact:

Ronald K. Faller, Ph.D., P.E. Research Assistant Professor Midwest Roadside Safety Facility University of Nebraska-Lincoln 527 Nebraska Hall Lincoln, NE 68588-0529 (402) 472-6864



Timber Bridge Rail

Glu-Lam Rail with Steel Box Attachment, side mount



Timber Bridge Rail

Glu-Lam Timber Rail with Curb, GC8000 design

Height: 33"

Cost per linear foot:

\$___

Test level: TL-4

Utilized in:

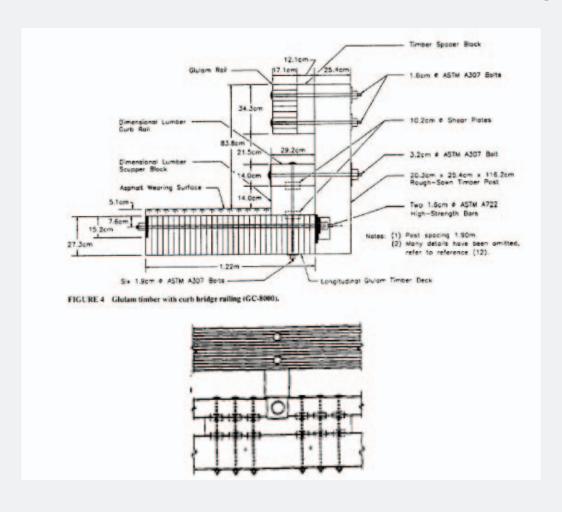
Contact:

Ronald K. Faller, Ph.D., P.E. Research Assistant Professor Midwest Roadside Safety Facility University of Nebraska-Lincoln 527 Nebraska Hall Lincoln, NE 68588-0529 (402) 472-6864



Timber Bridge Rail

Glu-Lam Timber Rail with Curb, GC8000 design



Timber Bridge Rail

Timber Curbs for Longitudinal Timber Decks

Height: 12"

Cost per linear foot: \$__

Test level: Below TL-1

Utilized in:

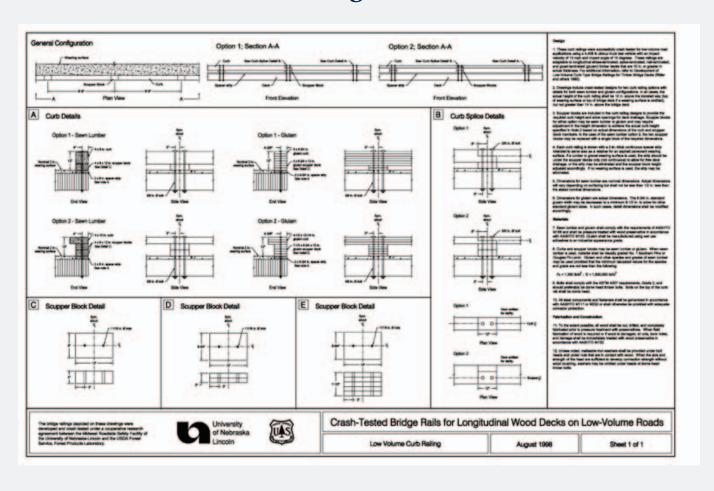
Contact:

Ronald K. Faller, Ph.D., P.E. Research Assistant Professor Midwest Roadside Safety Facility University of Nebraska-Lincoln 527 Nebraska Hall Lincoln, NE 68588-0529 (402) 472-6864



Timber Bridge Rail

Timber Curbs for Longitudinal Timber Decks



Timber Bridge Rail

W-Beam Breakaway Timber Post Railing

Height: 29"


Cost per linear foot: \$__

Test level: TL-1

Utilized in:

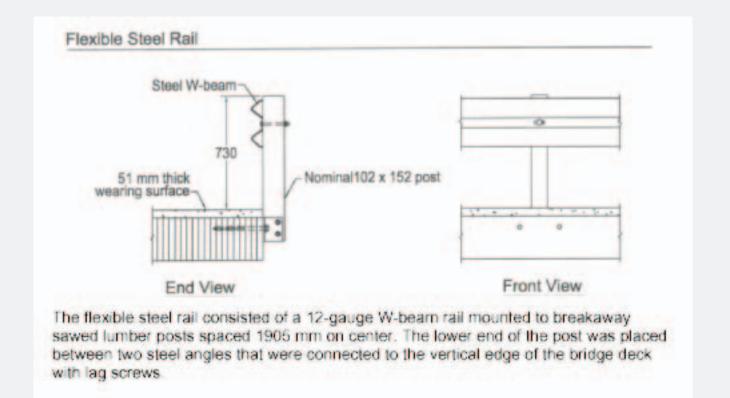
Contact:

Ronald K. Faller, Ph.D., P.E. Research Assistant Professor Midwest Roadside Safety Facility University of Nebraska-Lincoln 527 Nebraska Hall Lincoln, NE 68588-0529 (402) 472-6864



Timber Bridge Rail

W-Beam Breakaway Timber Post Railing



Timber Bridge Rail

Steel Thrie-Beam Rail, side mount

Height: 32"


Cost per linear foot: \$__

Test level: TL-2

Utilized in:

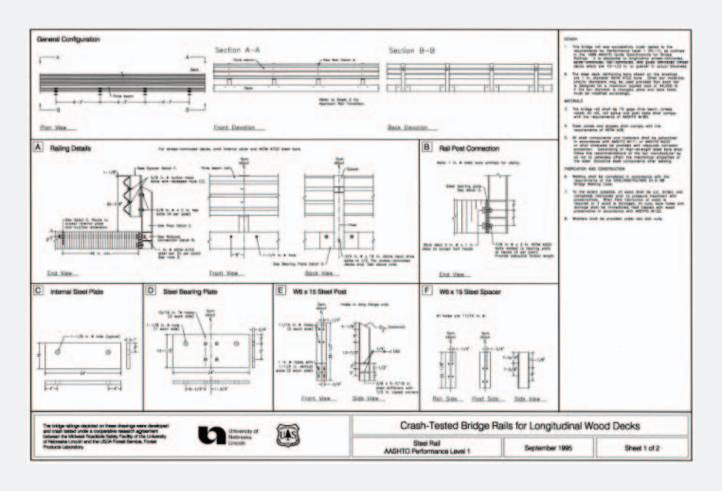
Contact:

Ronald K. Faller, Ph.D., P.E. Research Assistant Professor Midwest Roadside Safety Facility University of Nebraska-Lincoln 527 Nebraska Hall Lincoln, NE 68588-0529 (402) 472-6864



Timber Bridge Rail

Steel Thrie-Beam Rail, side mount



Timber Bridge Rail

Steel Thrie-Beam Rail with Upper Channel, TCB8000 design

Height: 33"

Cost per linear foot:


\$___

Test level: TL-4

Utilized in:

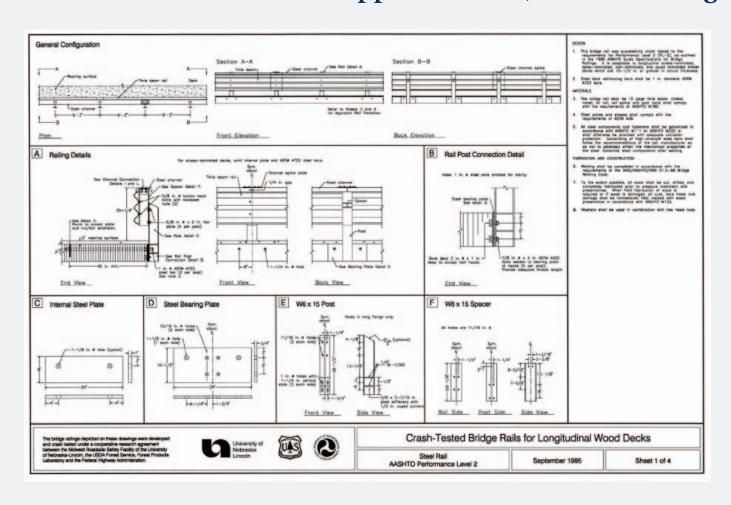
Contact:

Ronald K. Faller, Ph.D., P.E. Research Assistant Professor Midwest Roadside Safety Facility University of Nebraska-Lincoln 527 Nebraska Hall Lincoln, NE 68588-0529 (402) 472-6864



Timber Bridge Rail

Steel Thrie-Beam Rail with Upper Channel, TCB8000 design



Timber Bridge Rail

W-Beam Breakaway Steel Post Railing

Height: 41"

Cost per linear foot: \$__

.___

Test level: TL-1

Utilized in:

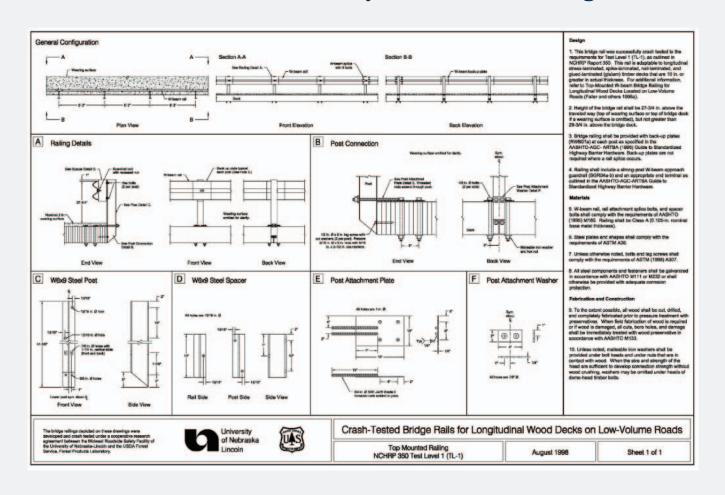
Contact:

Ronald K. Faller, Ph.D., P.E. Research Assistant Professor Midwest Roadside Safety Facility University of Nebraska-Lincoln 527 Nebraska Hall Lincoln, NE 68588-0529 (402) 472-6864



Timber Bridge Rail

W-Beam Breakaway Steel Post Railing



1. W-Beam Bridge Rail

Texas T101

Side Mount W Beam

Box Beam Rail

Type T6 - Tubular W Beam

W-Beam Retrofit

2. Thrie-Beam Bridge Rail

Delaware Thrie-Beam Retrofit Railing

Michigan Bridge Railing, Thrie-Beam Retrofit (R4 Type)

Missouri Thrie-Beam and Channel, Top Mounted

Nebraska Tubular Thrie-Beam Bridge Rail

Oregon Thrie-Beam Side Mount

Washington 10-Gauge Thrie-Beam Retrofit

3. Metal Tube Bridge Rail

Aluminum Tube Bridge Rail

Foothills Parkway Aluminum Bridge

Standard 1-Bar Metal Rail

Steel Tube Bridge Rail Attached to Bottom of Deck

Texas Energy-Absorbing Bridge Rail

Steel Tube Bridge Rail Attached to Side of Deck

California Type 18

California Side Mount Type 115 Rail

California Type 116 Rail

California Type 117 Rail

Illinois 2399-Type Side Mount

2-Tube Side Mount

Steel Tube Bridge Rail Attached to Top of Deck

Texas Type 421 Aesthetic Bridge Rail

Washington, D.C. Historic Bridge Rail Retrofit

Alaska Rail - Curb Mounted

California Type 9 (AASHTO BR2)

California ST-10 Rail

Bridge Railing, Aesthetic Parapet Type BR 27D

Minnesota Combination Bridge Rail, Design #3

Type C202

Steel Tube Bridge Rail Attached to Curb

George Washington Parkway Steel Bridge Rail

Illinois 2399 - Curb Mount

Michigan Multi Tube Bridge Railing

Bridge Railing, 2-Tube

NETC 2-Rail Curb-Mounted Railing

Two-Rail Barrier

Three-Rail Barrier Top Deck Flush Mount

Four-Rail Barrier

Five-Rail Barrier

Oregon 2-Tube Curb Mount

Oregon 3-Tube Curb Mount

Wyoming 2-Tube Steel Railing

Wyoming 2-Tube, Curb-Mounted

4. Vertical Concrete Parapet

32" New Jersey Shape Concrete Barrier

Type 80 and 80 SW Concrete Barrier

Baltimore Washington Parkway Stone Rail

Federal Lands Modified Kansas Corral Bridge Rail

Natchez Trace Concrete Bridge Rail

New Jersey Barrier

Vertical Parapet with Single-Pipe Aluminum Handrail

Vertical Parapet with Two-Pipe Aluminum Handrail

Vertical Parapet with Security Fence

Iowa Concrete Open Railing

Iowa Concrete Block Railing Retrofit

Modified Kansas Corral Rail

Kansas 32" Corral Rail

42" Single Slope Concrete Barrier

Concrete Beam and Post

Nebraska Open Concrete Bridge Rail

TR1 Modified Bridge Rail

Parapet Flush Mount

Parapet Sidewalk Mount

Type T501SW

Type C411

Type T203

Texas Type T411 Aesthetic Rail

Texas TT Rail

NJ Barrier

Vertical Concrete Parapet with Aluminum Tube Bridge Rail

New Jersey Concrete Barrier

Type 26 Concrete Barrier with Sidewalk

Type 732 Concrete Barrier

Type 736 Concrete Barrier

Type 742 Concrete Barrier

Aluminum Tube Bridge Rail

LB Foster Precast NJ Shape, Bolted Down

California Type 20

New Jersey Barrier with Rail

New Jersey Barrier with 22" Steel Bicycle Rail

Bicycle Rail Attachment to Safety Shape Concrete Rail

New Jersey Safety Shape Parapet

Type HT

5. F-Shape Concrete Barrier/Single Slope

32" F-Shape

42" F-Shape

Soundwall/F-Shape

Vertical Face Guide, 34" Retrofit

Vertical Face Guide, 42" Retrofit

6. Timber Bridge Rail

Timber Rail 3 Bridge Rail

Panel-Lam Timber Vehicle Bridge Rail

Curb-Type Glu-Lam Rail for Longitudinal Timber Decks

Glu-Lam Rail with Steel Box Attachment, side mount

Glu-Lam Timber Rail with Curb, GC8000 design

Timber Curbs for Longitudinal Timber Decks

W-Beam Breakaway Timber Post Railing

Steel Thrie-Beam Rail, side mount

Steel Thrie-Beam Rail with Upper Channel, TCB8000 design

W-Beam Breakaway Steel Post Railing